



TRIPS OF BULGARIAN RESIDENTS ABROAD AND ARRIVALS OF VISITORS FROM ABROAD TO BULGARIA IN APRIL 2015

In April 2015, **the number of the trips of Bulgarian residents abroad** was 369.6 thousand (Annex, Table 1) or by 14.2% above the registered in April 2014 (Figure 1). In comparison with the same month of the previous year an increase was observed in the total number of the trips of Bulgarians to: Belgium - by 60.1%, the United Kingdom - by 54.8%, Austria - by 39.5%, Czech Republic - by 37.1%, France - by 30.4%, Greece - by 27.4%, Italy - by 25.8%, Germany - by 24.8%, and etc. At the same time a decrease was observed in the total number of the trips of Bulgarians to: Ukraine - by 9.8%, Russian Federation - by 4.3%, Serbia - by 2.6%, Romania - by 2.0%, the Former Yugoslav Republic of Macedonia - by 1.7%, and etc.

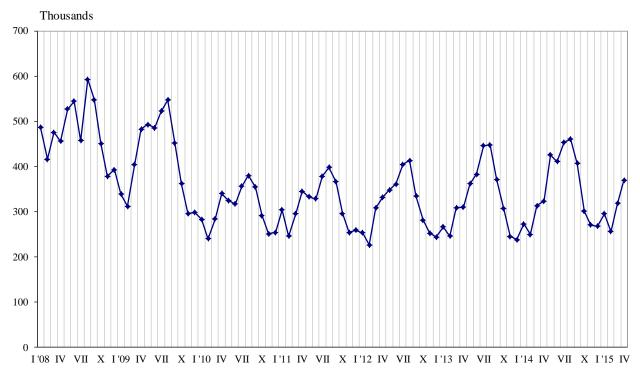


Figure 1. Trips of Bulgarian residents abroad by months

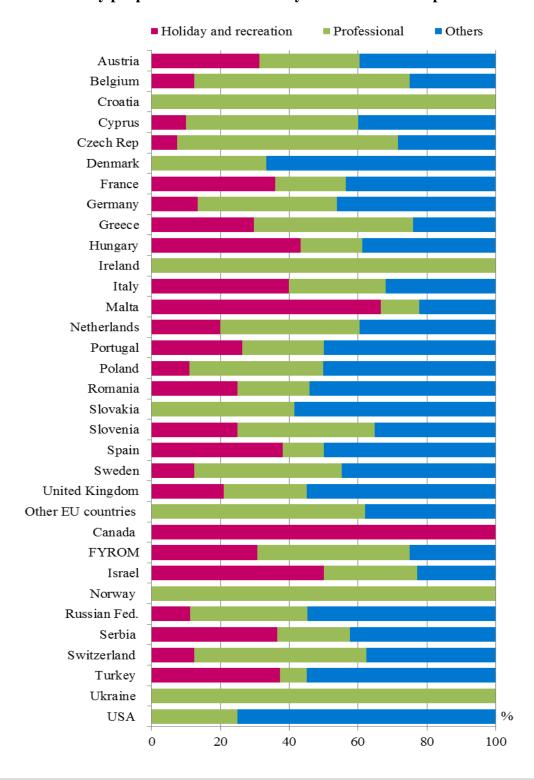
The trips with other purposes (as a guest, education and visit the cultural and sport events) in April 2015 composed the greatest share of the total number of trips of Bulgarian residents abroad - 41.8%, followed by the trips with holiday and recreation purposes - 30.3%, and with professional purpose - 27.9%. In comparison with April 2014 an increase was registered in the trips with professional and with holiday and recreation purposes - by 28.8% and 27.3% respectively, while these with other purposes decreased by 0.7%.

In April 2015, the trips with other purposes formed 54.9% of all trips to Turkey and 54.8% to the United Kingdom. The trips with professional purpose to Czech Republic were 64.3%, to Belgium - 62.5%, as these to Italy and Spain with holiday and recreation purpose were 40.0% and 38.1% respectively of all trips of Bulgarian residents to these countries (Figure 2).





Figure 2. Structure of the trips of Bulgarian residents abroad by purpose of visit and country of destination in April 2015







In April 2015, the number of arrivals of visitors from abroad to Bulgaria was 502.2 thousands (Annex, Table 2) or by 3.7% above the level of April 2014 (Figure 3). An increase was registered in the trips with other purposes and with professional purpose by 10.8% and 5.3% respectively, while the trips with holiday and recreation purpose decreased by 5.9%.

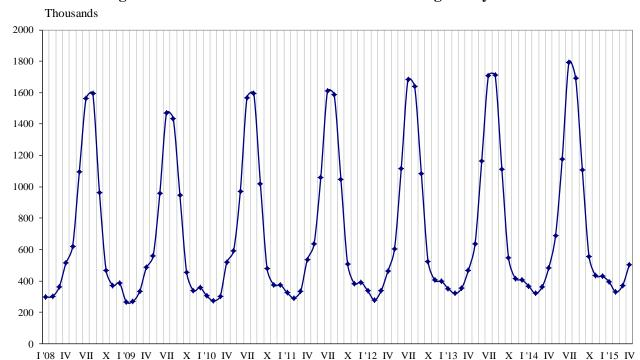


Figure 3. Arrivals of visitors from abroad to Bulgaria by months

The share of visits of EU citizens was 54.4% of the total number of foreigners' visits to Bulgaria in April 2015 or by 1.7% less in comparison with the same month of the previous year. A decrease was registered in the visits of the citizens of Poland - by 24.6%, Greece - by 24.1%, Belgium - by 12.9%, France - by 6.2%, and etc. At the same time increased the visits from Romania - by 9.4%, Spain - by 9.2%, Italy - by 6.8%, the Netherlands - by 5.4%, and etc.

The visits of foreigners in the group 'Other European countries' increased by 9.8%, as the highest growth was observed in the visits of citizens of the Former Yugoslav Republic of Macedonia - by 29.7%.

In April 2015, the predominant share of the visits with others purposes (including as guest and passing transit) was 49.2%, followed by these with holiday and recreation purpose - 33.6% and with professional purpose - 17.2%.

The visits with holiday and recreation purposes formed 94.7% of the arrivals from Israel and 81.5% - from the Former Yugoslav Republic of Macedonia. The visits with professional purpose were 55.6% of the arrivals from Spain, as with other purposes were 70.9% of all arrivals from Romania and 64.0% - from Belgium (Figure 4).

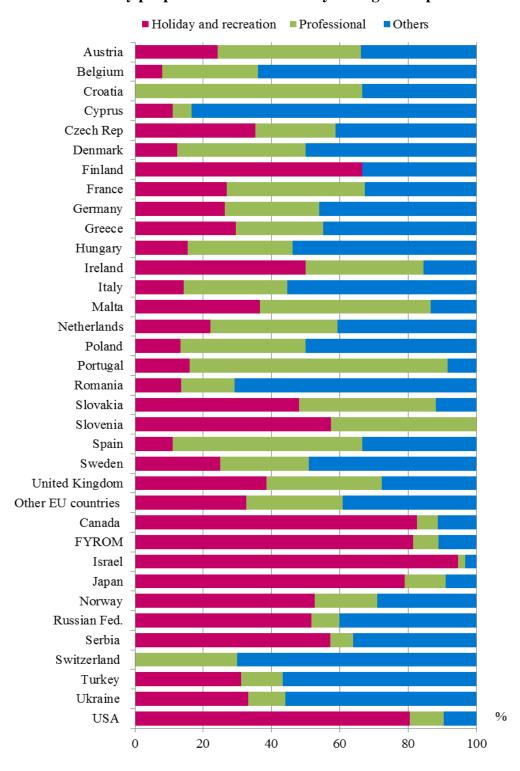
_

¹Group 'Other European countries' includes countries in Europe outside EU.





Figure 4. Structure of the arrivals of visitors to Bulgaria from abroad by purpose of visit and country of origin in April 2015







Methodological notes

The definitions recommended by the World Tourist Organization and the Methodological manual for tourism by Eurostat are applied by the National Statistical Institute.

In accordance with these definitions **an international tourist** is any person who travels to a country other than his/her permanent residence for at least 24 hours but no more than one year and whose main purpose is not doing any activity for payment.

The purposes of visiting a country are the following:

- Excursion, holiday or entertainment (visits to cultural or historical landmarks, sport events and other);
- Visiting friends and relatives;
- Professional purposes (business trips, participation in conferences, congresses, concluding deals, etc.);
- Other (education, medical treatment, etc.) purposes.

Statistical data on the trips of Bulgarian citizens travelling abroad and visits by foreigners to Bulgaria are obtained on the basis of monthly information received from the Ministry of Interior and sample survey of the National Statistical Institute among Bulgarian and foreign citizens passing through border check points.

Data on the number of the trips of the citizens of the European Union are estimated on the basis of the information obtained from the Ministry of Interior and the airport authorities. Data on the number of citizens from 'third countries' are obtained directly from the Ministry of Interior.

Data on the purposes of the trips are obtained on the basis of the NSI's regular monthly sample survey of passing Bulgarian and foreign citizens through the border check points.





Annex
Table 1
Trips of Bulgarian residents abroad by purposes of visit
and country of destination in April 2015

| and country of destination in April 2015 | | | | | |
|--|--------|------------------------|---------------------------|----------|--|
| | Total | Purpose of visit | | (Number) | |
| Country of destination | | Holiday and recreation | Professional Professional | Others | |
| Total | 369628 | 112000 | 103013 | 154615 | |
| EU | 188344 | 49435 | 66190 | 72719 | |
| Austria | 9870 | 3096 | 2876 | 3898 | |
| Belgium | 5370 | 671 | 3356 | 1343 | |
| Croatia | 864 | - | 864 | - | |
| Cyprus | 768 | 77 | 384 | 307 | |
| Czech Republic | 5511 | 408 | 3542 | 1561 | |
| Denmark | 1002 | - | 334 | 668 | |
| Finland | - | - | - | - | |
| France | 9344 | 3354 | 1917 | 4073 | |
| Germany | 18494 | 2494 | 7481 | 8519 | |
| Greece | 51909 | 15423 | 24025 | 12461 | |
| Hungary | 4523 | 1963 | 807 | 1753 | |
| Ireland | 121 | - | 121 | - | |
| Italy | 15152 | 6060 | 4242 | 4850 | |
| Malta | 1243 | 829 | 138 | 276 | |
| Netherlands | 3708 | 742 | 1503 | 1463 | |
| Poland | 5699 | 633 | 2215 | 2851 | |
| Portugal | 1908 | 503 | 451 | 954 | |
| Romania | 25137 | 6284 | 5237 | 13616 | |
| Slovakia | 1244 | _ | 517 | 727 | |
| Slovenia | 1409 | 352 | 563 | 494 | |
| Spain | 9946 | 3789 | 1184 | 4973 | |
| Sweden | 848 | 106 | 362 | 380 | |
| United Kingdom | 12645 | 2651 | 3059 | 6935 | |
| Other EU countries | 1629 | - | 1012 | 617 | |
| Other European countries | 173289 | 60749 | 31864 | 80676 | |
| The former Yugoslav | | | | | |
| Republic of Macedonia | 28098 | 8621 | 12453 | 7024 | |
| Norway | 67 | - | 67 | - | |
| Russian Federation | 3586 | 405 | 1221 | 1960 | |
| Serbia | 38709 | 14144 | 8188 | 16377 | |
| Switzerland | 803 | 100 | 401 | 302 | |
| Turkey | 100226 | 37479 | 7734 | 55013 | |
| Ukraine | 1800 | - | 1800 | | |
| Other countries | 2386 | 730 | 561 | 1095 | |
| Canada | 233 | 233 | - | - | |
| Israel | 994 | 497 | 271 | 226 | |
| USA | 1159 | - | 290 | 869 | |
| Rest of the world | 5609 | 1086 | 4398 | 125 | |





Table 2
Arrivals of visitors from abroad to Bulgaria
by purpose of visit and country of origin in April 2015

| by purpose of visit and country of origin in April 2015 | | | | | | |
|---|--------|------------------------|--------------|----------|--|--|
| | | | | (Number) | | |
| Country of origin | Total | Purpose of visit | | | | |
| | | Holiday and recreation | Professional | Others | | |
| Total | 502242 | 168645 | 86373 | 247224 | | |
| EU | 273216 | 55121 | 64071 | 154024 | | |
| Austria | 9697 | 2346 | 4066 | 3285 | | |
| Belgium | 2153 | 172 | 603 | 1378 | | |
| Croatia | 1725 | - | 1150 | 575 | | |
| Cyprus | 1487 | 165 | 83 | 1239 | | |
| Czech Republic | 3054 | 1078 | 718 | 1258 | | |
| Denmark | 1162 | 145 | 436 | 581 | | |
| Finland | 644 | 429 | - | 215 | | |
| France | 5301 | 1427 | 2140 | 1734 | | |
| Germany | 20097 | 5307 | 5532 | 9258 | | |
| Greece | 53217 | 15726 | 13629 | 23862 | | |
| Hungary | 4321 | 665 | 1330 | 2326 | | |
| Ireland | 762 | 381 | 263 | 118 | | |
| Italy | 10736 | 1534 | 3259 | 5943 | | |
| Malta | 60 | 22 | 30 | 8 | | |
| Netherlands | 3169 | 704 | 1174 | 1291 | | |
| Poland | 5182 | 691 | 1900 | 2591 | | |
| Portugal | 357 | 57 | 270 | 30 | | |
| Romania | 131666 | 17897 | 20453 | 93316 | | |
| Slovakia | 1872 | 900 | 750 | 222 | | |
| Slovenia | 1124 | 645 | 479 | 222 | | |
| Spain | 3342 | 371 | 1857 | 1114 | | |
| Sweden | 792 | 198 | 205 | 389 | | |
| United Kingdom | 9880 | 3800 | 3344 | 2736 | | |
| Other EU countries | 1416 | 461 | 400 | 555 | | |
| Other European countries | 175885 | 86877 | 17054 | 71954 | | |
| The former Yugoslav | 1/5885 | 808// | 1/054 | /1954 | | |
| Republic of Macedonia | 39426 | 32116 | 2913 | 4397 | | |
| Norway | 76 | 40 | 14 | 22 | | |
| Russian Federation | 13032 | 6728 | 1091 | 5213 | | |
| Serbia | 36220 | 20727 | 2444 | 13049 | | |
| Switzerland | 167 | 20727 | 50 | 117 | | |
| Turkey | 74915 | 23277 | 9211 | 42427 | | |
| Ukraine | 12049 | 3989 | 1331 | 6729 | | |
| Other countries | 16091 | 13980 | 1011 | 1100 | | |
| Canada | 1302 | 1076 | 79 | 147 | | |
| Israel | 7114 | 6739 | 146 | 229 | | |
| Japan | 797 | 630 | 96 | 71 | | |
| USA | 6878 | 5535 | 690 | 653 | | |
| Rest of the world | 37050 | 12667 | 4237 | 20146 | | |