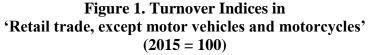
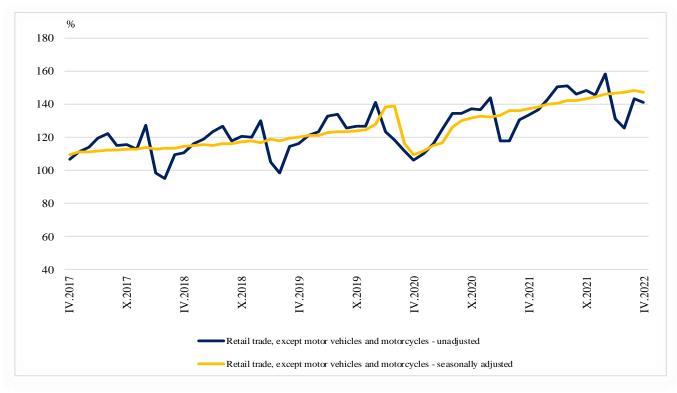


TURNOVER INDICES IN 'RETAIL TRADE, EXCEPT MOTOR VEHICLES AND MOTORCYCLES', APRIL 2022^{1,2}

According to the preliminary seasonally adjusted data³ in April 2022, the turnover in 'Retail trade, except motor vehicles and motorcycles' at constant prices decreased by 0.8% compared to the previous month.

In April 2022, the calendar adjusted⁴ turnover in 'Retail trade, except motor vehicles and motorcycles' grew by 5.7% in comparison with the same month of 2021.





¹ Data for April 2022 are preliminary.

² The monthly turnover indices reflect the short-term changes in the value of this indicator between two compared periods at constant prices. The information may be used to assess the current situation and the trends in the development of the trade sector as well as for short-term forecasts. In order to calculate the indices trade enterprises are observed by using a representative sample that forms about 70% of the annual receipts of the observed aggregate. The monthly turnover indices are calculated with 2015 as a base year.

³ Seasonal adjustment is a statistical method, which eliminates the seasonal component of time series.

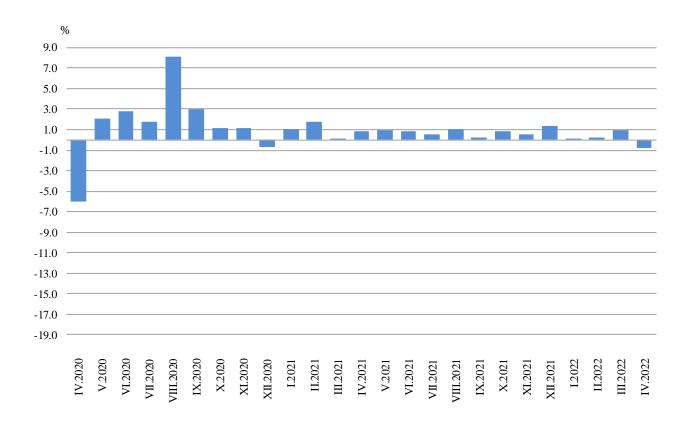
⁴ Calendar adjustment is an adjustment for variations caused by calendar effects, a different number of calendar and working days in the months, national holidays and outliers (for example, the presence of more non-working days in May could contribute to the decline in the retail trade).

Monthly changes

In April 2022 compared to the previous month, a decrease in turnover was observed in 'Retail sale of food, beverages and tobacco' - by 0.5%, while in 'Retail sale of automotive fuel in specialised stores' and in 'Retail sale of non-food products (except fuel)' an increase was registered respectively by 1.2% and 0.3%.

A more considerable growth in 'Retail sale of non-food products (except fuel)' was seen in 'Retail sale of textiles, clothing, footwear and leather goods' - 3.4% and a more significant decline was observed in 'Retail sale of computers, peripheral units and software; telecommunications equipment' - by 7.0%.

Figure 2. Change of turnover in 'Retail trade, except motor vehicles and motorcycles' compared to the previous month (Seasonally adjusted)

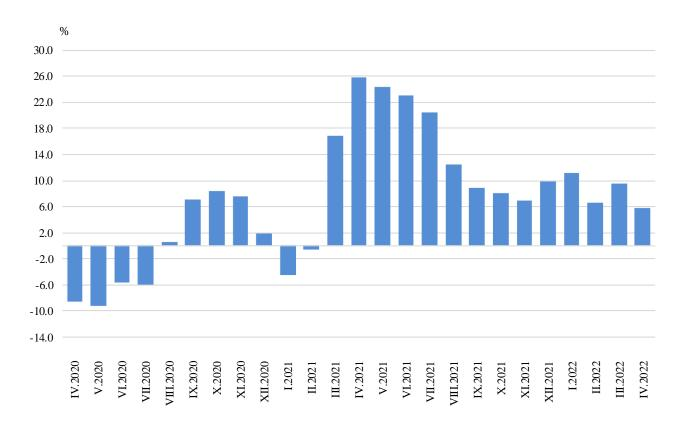


Annual changes

In April 2022, compared to the same month of 2021, a rise in turnover was observed in: 'Retail sale of non-food products (except fuel)' (10.0%) and 'Retail sale of automotive fuel in specialised stores' (9.7%). A decrease was reported in 'Retail sale of food, beverages and tobacco' (2.1%).

In 'Retail sale of non-food products (except fuel)' a rise was registered in all groups: 'Retail sale of textiles, clothing, footwear and leather goods' by 27.7%, 'Retail sale of audio and video equipment; hardware, paints and glass; electrical household appliances' by 15.2%, 'Retail sale in non-specialised stores' by 10.6%, 'Retail sale of computers, peripheral units and software; telecommunications equipment' by 6.1%, 'Dispensing chemist; retail sale of medical and orthopaedic goods, cosmetic and toilet articles in specialised stores' by 5.1% and 'Retail sale via mail order houses or via Internet' - by 5.0%.

Figure 3. Change of turnover in 'Retail trade, except motor vehicles and motorcycles' compared to the same month of the previous year (Calendar adjusted)



Annex

Change of turnover in 'Retail trade, except motor vehicles and motorcycles' at constant prices compared to the previous month¹

(Per cent

Table 1

					(Per	cent)		
Economic activities	202	21	2022					
Economic activities	XI	XII	I	II	III	IV		
Retail trade, except motor vehicles and motorcycles	0.6	1.3	0.2	0.2	0.9	-0.8		
Retail sale of food, beverages and tobacco	0.6	-1.4	0.3	-0.7	-1.2	-0.5		
Retail sale in non-specialised stores with food, beverages or tobacco predominating	0.7	-1.6	0.2	-0.9	-1.4	-0.6		
Retail sale of food, beverages and tobacco in specialised stores	0.1	0.4	1.3	0.5	-0.1	0.2		
Retail sale of non-food products (except fuel) of which:	0.3	0.1	1.2	1.2	3.4	0.3		
Other retail sales in non-specialised stores	1.3	2.5	0.5	0.7	0.4	0.6		
Retail sale of textiles, clothing, footwear and leather goods in specialised stores	-5.1	7.8	-0.7	2.2	11.2	3.4		
Retail sale of audio and video equipment; hardware, paints and glass; electrical household appliances, etc. in specialised stores	-2.1	0.1	4.1	3.4	3.3	-0.2		
Retail sale of computers, peripheral units and software; telecommunications equipment, etc. in specialised stores	1.3	2.9	-2.0	5.8	7.6	-7.0		
Dispensing chemist; retail sale of medical and orthopaedic goods, cosmetic and toilet articles in specialised stores	-0.6	-3.1	0.5	-5.7	-1.8	-1.4		
Retail sale via mail order houses or via Internet	34.3	-19.7	-2.1	-4.9	8.7	-2.3		
Retail sale of automotive fuel in specialised stores	2.0	0.4	3.5	1.7	-1.2	1.2		

¹ Seasonally adjusted.

Change of turnover in
'Retail trade, except motor vehicles and motorcycles' at constant prices compared to the same month of the previous year¹

(Per cent)

		1			(1)	er cent)		
Economic activities	202	21	2022					
Economic activities	XI	XII	I	II	III	IV		
Retail trade, except motor vehicles and motorcycles	6.9	9.9	11.1	6.6	9.6	5.7		
Retail sale of food, beverages and tobacco	9.6	3.1	3.9	3.4	1.7	-2.1		
Retail sale in non-specialised stores with food, beverages or tobacco predominating	11.6	4.0	4.3	3.4	1.7	-2.6		
Retail sale of food, beverages and tobacco in specialised stores	-3.1	-3.0	1.0	3.4	2.4	2.0		
Retail sale of non-food products (except fuel)	4.6	13.7	14.8	6.4	13.8	10.0		
of which:								
Other retail sales in non-specialised stores	3.9	12.7	12.8	12.5	12.4	10.6		
Retail sale of textiles, clothing, footwear and leather goods in specialised stores	-13.5	40.8	3.8	-24.4	-3.7	27.7		
Retail sale of audio and video equipment; hardware, paints and glass; electrical household appliances, etc. in specialised stores	-4.6	-2.2	2.8	7.6	19.5	15.2		
Retail sale of computers, peripheral units and software; telecommunications equipment, etc. in specialised stores	3.3	8.3	6.5	3.0	20.4	6.1		
Dispensing chemist; retail sale of medical and orthopaedic goods, cosmetic and toilet articles in specialised stores	21.1	38.0	35.8	16.0	9.7	5.1		
Retail sale via mail order houses or via Internet	10.6	-0.2	22.4	11.8	14.1	5.0		
Retail sale of automotive fuel in specialised stores	9.8	13.5	17.2	14.9	14.1	9.7		

¹ Calendar adjusted.



Table 3
Turnover Indices in 'Retail trade, except motor vehicles and motorcycles' at constant prices
(Seasonally adjusted, 2015 = 100)

	2021								2022					
Economic activities	IV	V	VI	VII	VIII	IX	X	XI	XII	I	II	III	IV	
Retail trade, except motor vehicles and motorcycles	137.3	138.6	139.8	140.6	142.0	142.4	143.6	144.4	146.3	146.6	146.9	148.2	147.0	
•	137.3	130.0	139.0	140.0	142.0	144.4	143.0	144,4	140.5	146.6	140.9	140.2	147.0	
Retail sale of food, beverages and tobacco	131.3	128.6	130.5	132.8	132.3	132.0	133.8	134.6	132.7	133.1	132.2	130.6	129.9	
Retail sale in non- specialised stores with food, beverages or tobacco predominating	130.2	127.2	129.0	131.5	131.2	130.9	133.1	134.0	131.8	132.1	130.9	129.1	128.3	
Retail sale of food, beverages and tobacco in specialised stores	139.1	138.4	141.7	142.5	139.9	140.0	138.6	138.8	139.3	141.1	141.8	141.6	141.9	
Retail sale of non-food products (except fuel)	161.2	161.9	164.1	163.7	166.4	167.3	167.3	167.8	167.9	169.9	171.9	177.7	178.2	
of which: Other retail sales in non- specialised stores	159.1	161.2	162.4	164.9	166.5	169.2	168.9	171.1	175.3	176.2	177.5	178.2	179.2	
Retail sale of textiles, clothing, footwear and leather goods in specialised stores	126.6	132.3	122.6	116.6	114.7	115.7	115.3	109.4	117.9	117.1	119.7	133.1	137.6	
Retail sale of audio and video equipment; hardware, paints and glass; electrical household appliances, etc. in specialised stores	161.6	157.8	162.2	162.7	162.0	162.9	163.1	159.7	159.9	166.5	172.2	177.9	177.6	
Retail sale of computers, peripheral units and software; telecommunications equipment, etc. in specialised stores	143.2	137.3	147.2	142.2	138.8	144.5	140.7	142.5	146.6	143.6	151.9	163.5	152.0	
Dispensing chemist; retail sale of medical and orthopaedic goods, cosmetic and toilet articles in specialised stores	158.3	163.3	174.3	175.5	179.4	185.4	189.5	188.3	182.5	183.5	173.1	170.0	167.7	
Retail sale via mail order														
houses or via Internet	429.8	407.3	430.4	427.6	439.4	429.7	426.3	572.4	459.4	449.7	427.7	465.1	454.4	
Retail sale of automotive fuel in specialised stores	106.5	105.3	105.0	107.3	106.2	106.0	108.4	110.6	111.0	114.9	116.9	115.5	116.9	



Table 4
Turnover Indices in 'Retail trade, except motor vehicles and motorcycles' at constant prices
(Calendar adjusted, 2015 = 100)

The same of the sa	2019	2020					2021						202	22	
Economic activities	IV	IV	IV	V	VI	VII	VIII	IX	X	XI	XII	I	II	III	IV
Retail trade, except motor vehicles and motorcycles Retail sale of food,	116.0	106.1	133.5	136.5	143.0	150.5	151.0	146.2	148.2	145.8	158.0	130.9	125.7	143.4	141.1
beverages and tobacco	117.3	123.2	130.6	129.7	132.7	141.8	142.1	131.6	135.2	130.4	148.0	123.8	115.7	128.9	127.9
Retail sale in non- specialised stores with food, beverages or tobacco predominating	114.9	122.7	128.8	128.0	130.2	139.6	140.1	129.4	134.2	129.5	147.1	122.6	114.2	127.2	125.5
Retail sale of food, beverages and tobacco in specialised stores	131.3	122.8	139.1	138.0	146.8	153.3	152.3	142.9	138.0	132.4	149.9	128.5	123.0	136.8	141.9
Retail sale of non-food products (except fuel) of which:	121.5	108.4	152.1	157.1	165.5	167.7	169.7	172.0	174.9	176.4	190.7	150.4	145.3	171.3	167.3
Other retail sales in non-specialised stores	129.6	131.2	154.2	164.1	167.5	182.9	190.7	180.7	168.3	166.0	200.8	145.8	144.3	164.7	170.5
Retail sale of textiles, clothing, footwear and leather goods in specialised stores	119.5	37.4	108.9	147.9	119.6	114.4	114.9	138.2	129.4	109.8	150.7	96.7	90.8	121.2	139.1
Retail sale of audio and video equipment; hardware, paints and glass; electrical household appliances, etc. in specialised stores	123.7	107.9	144.7	152.0	168.0	176.3	176.3	176.6	182.0	178.8	180.3	133.7	130.9	160.8	166.7
Retail sale of computers, peripheral units and software; telecommunications equipment, etc. in specialised stores	116.2	94.7	140.8	132.8	149.4	147.9	147.0	150.5	144.3	145.9	166.7	124.3	132.1	162.0	149.4
Dispensing chemist; retail sale of medical and orthopaedic goods, cosmetic and toilet articles in specialised stores	102.8	123.0	157.1	161.2	168.4	171.6	176.3	174.7	193.2	187.1	200.2	184.2	166.6	182.2	165.1
Retail sale via mail order houses or via Internet	261.4	307.9	422.6	387.4	407.6	394.1	396.7	403.5	424.1	633.0	540.3	472.9	428.5	475.7	443.7
Retail sale of automotive fuel in specialised stores	102.1	69.0	97.2	103.1	112.3	129.0	126.0	115.8	112.5	105.8	102.6	100.3	100.5	107.7	106.6