

TURNOVER INDICES IN 'RETAIL TRADE, EXCEPT OF MOTOR VEHICLES AND MOTORCYCLES' IN AUGUST 2014^{1, 2}

According to the preliminary seasonally adjusted data³ in August 2014 the turnover in '**Retail trade**, except of motor vehicles and motorcycles' at constant prices increased by 0.4% compared to the previous month.

In August 2014 the working day adjusted⁴ turnover in '**Retail trade, except of motor vehicles and motorcycles**' grew by 4.5 % in comparison with the same month of the previous year.

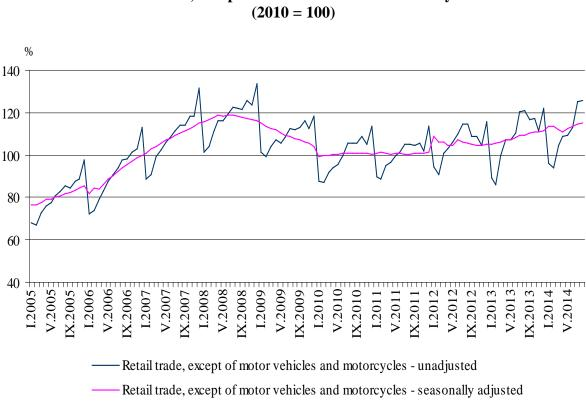


Figure 1. Turnover Indices in 'Retail trade, except of motor vehicles and motorcycles' (2010 = 100)

¹ The data for August 2014 are preliminary.

 $^{^2}$ The monthly turnover indices reflect the short-term changes in the value of this indicator between two compared periods at constant prices. The information may be used to assess the current situation and the trends in the development of the trade sector as well as for short-term forecasts. In order to calculate the indices trade enterprises are observed by using a representative sample that forms about 70% of the annual receipts of the observed aggregate. The monthly turnover indices are calculated with 2010 as a base year.

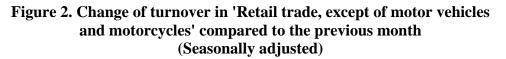
³ Seasonal adjustment is a statistical method which eliminates the seasonal component of time series.

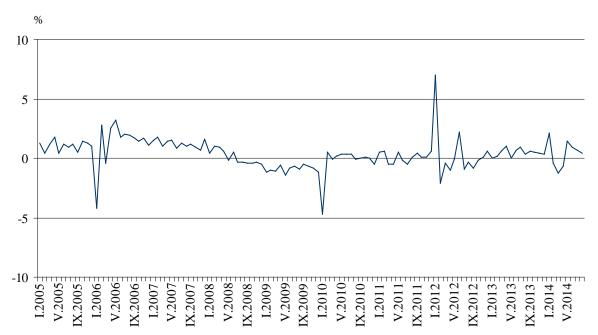
⁴ Working day adjustment is an adjustment for variations caused by calendar effects, different number of calendar and working days in the months, national holydays and outliers (for example the presence of more non-working days in May could contribute to the decline in the retail trade).



Monthly changes

In August 2014 compared to the previous month **the turnover** increased in the 'Retail sale of automotive fuel' by 1.9%, in the 'Dispensing chemist; retail sale of medical and orthopaedic goods, cosmetic and toilet articles' by 1.3% and in the 'Retail sale of food, beverages and tobacco' by 0.1%. A decrease was registered in the 'Retail sale via mail order houses or via Internet' - 1.8%, in the 'Retail sale in non-specialised stores' - 0.5%, in the 'Retail sale of textiles, clothing, footwear and leather goods' and in the 'Retail sale of computers, peripheral units and software; telecommunications equipment' - 0.4% and in the 'Retail sale of audio and video equipment; hardware, paints and glass; electrical household appliances' - 0.2%.







Annual changes

In August 2014 compared to the same month of 2013 **the turnover** increased more significantly in the 'Retail sale via mail order houses or via Internet' by 21.0%, in the 'Retail sale of automotive fuel' by 11.1%, in the 'Retail sale of computers, peripheral units and software; telecommunications equipment' by 5.5% and in the 'Retail sale of food, beverages and tobacco' by 4.8%. A drop was registered in the 'Retail sale in non-specialised stores' - 4.1% and in the 'Retail sale of audio and video equipment; hardware, paints and glass; electrical household appliances' - 1.3%.



Figure 3. Change of turnover in 'Retail trade, except of motor vehicles and motorcycles' compared to the same month of the previous year (Working day adjusted)



Annex

Table 1

Change of turnover in 'Retail trade, except of motor vehicles and motorcycles' at constant prices compared to the previous month¹

					(P	er cent)						
Economic activities —	2014											
	III	IV	\mathbf{V}	VI	VII	VIII						
Retail trade, except of motor vehicles and notorcycles	-1.3	-0.7	1.4	0.9	0.7	0.4						
Retail sale of food, beverages and tobacco	-0.7	0.3	1.2	2.0	0.6	0.1						
Retail sale in non-specialised stores with food, beverages or tobacco predominating	-2.5	1.5	0.3	3.0	0.8	0.3						
Retail sale of food, beverages and tobacco in specialised stores	1.3	1.8	3.3	4.4	3.1	3.1						
Retail sale of non-food products (except fuel) of which:	-0.5	-1.7	0.0	-0.2	0.0	0.2						
Other retail sale in non-specialised stores	0.6	-1.1	1.1	-0.9	-1.8	-0.5						
Retail sale of textiles, clothing, footwear and leather goods in specialised stores	-2.9	-0.6	1.3	1.7	-0.3	-0.4						
Retail sale of audio and video equipment; hardware, paints and glass; electrical household appliances, etc. in specialised stores	-1.9	0.1	-0.6	-0.4	-0.4	-0.2						
Retail sale of computers, peripheral units and software; telecommunications equipment, etc. in specialised stores	0.5	-2.4	-2.5	-1.0	1.0	-0.4						
Dispensing chemist; retail sale of medical and orthopaedic goods, cosmetic and toilet articles in specialised stores	-1.1	0.2	-0.2	-1.4	0.7	1.3						
Retail sale via mail order houses or via Internet	1.8	0.2	1.4	3.1	2.6	-1.8						
Retail sale of automotive fuel in specialised stores	-1.0	-2.9	0.0	5.1	5.7	1.9						

¹ Seasonally adjusted.



Table 2

Change of turnover in 'Retail trade, except of motor vehicles and motorcycles' at constant prices compared to the same month of the previous year¹

		F	c J		(Per cent)					
Economic activities —	2014										
Economic activities	III	IV	V	VI	VII	VIII					
Retail trade, except of motor vehicles and motorcycles	5.6	2.2	1.4	2.3	4.1	4.5					
Retail sale of food, beverages and tobacco	5.6	3.5	4.6	6.5	5.2	4.8					
Retail sale in non-specialised stores with food, beverages or tobacco predominating	7.5	5.1	5.7	6.7	5.0	3.9					
Retail sale of food, beverages and tobacco in specialised stores	-3.9	-5.4	-1.7	5.3	5.2	9.9					
Retail sale of non-food products (except fuel) of which:	9.1	4.3	3.6	2.6	1.7	1.9					
Other retail sale in non-specialised stores	2.3	-8.4	-3.4	0.7	-2.0	-4.1					
Retail sale of textiles, clothing, footwear and leather goods in specialised stores	1.8	-5.0	-3.7	6.2	2.1	0.3					
Retail sale of audio and video equipment; hardware, paints and glass; electrical household appliances, etc. in specialised stores	3.2	3.7	1.4	0.2	-0.6	-1.3					
Retail sale of computers, peripheral units and software; telecommunications equipment, etc. in specialised stores	20.4	13.8	9.2	2.9	5.2	5.5					
Dispensing chemist; retail sale of medical and orthopaedic goods, cosmetic and toilet articles in specialised stores	8.5	4.3	6.3	3.2	0.4	1.0					
Retail sale via mail order houses or via Internet	17.8	18.0	19.0	23.4	22.1	21.0					
Retail sale of automotive fuel in specialised stores	-3.0	-9.0	-9.6	-4.8	7.2	11.1					

¹ Working day adjusted.



Table 3

Turnover Indices in 'Retail trade, except of motor vehicles and motorcycles' at constant prices (Seasonally adjusted, 2010 = 100)

	2013												
Economic activities	VIII	IX	X	XI	XII	Ι	II	III	201 IV	V	VI	VII	VIII
Retail trade, except of motor vehicles and motorcycles	109.4	110.1	110.7	111.1	111.4	113.7	113.3	111.8	111.1	112.7	113.7	114.4	114.9
Retail sale of food, beverages and tobacco	115.3	113.0	111.1	110.2	109.3	112.3	111.6	110.9	111.2	112.5	114.8	115.5	115.7
Retail sale in non- specialised stores with food, beverages or tobacco predominating	114.4	111.6	108.6	107.8	106.7	108.7	111.3	108.6	110.2	110.5	113.9	114.8	115.2
Retail sale of food, beverages and tobacco in specialised stores	128.7	128.7	130.6	132.0	133.7	112.4	113.2	114.7	116.8	120.6	125.9	129.9	134.0
Retail sale of non-food products (except fuel)	110.1	111.7	112.3	113.5	114.3	116.5	116.9	116.3	114.3	114.4	114.2	114.2	114.4
of which:													
Other retail sale in non- specialised stores	122.1	123.2	122.9	123.3	123.7	123.1	124.5	125.3	123.9	125.2	124.1	121.8	121.2
Retail sale of textiles, clothing, footwear and leather goods in specialised stores	125.5	127.2	125.8	125.2	125.9	126.6	126.8	123.1	122.3	123.9	126.1	125.7	125.2
Retail sale of audio and video equipment; hardware, paints and glass; electrical household appliances, etc. in specialised stores	106.7	107.5	109.5	110.9	112.0	113.7	111.9	109.8	109.9	109.2	108.8	108.4	108.2
Retail sale of computers, peripheral units and software; telecommunications equipment, etc. in specialised stores	94.0	96.4	99.1	102.1	100.5	105.2	106.8	107.4	104.8	102.2	101.2	102.2	101.8
Dispensing chemist; retail sale of medical and orthopaedic goods, cosmetic and toilet articles in specialised													
stores Retail sale via mail order houses or via Internet	120.6 149.2	119.4 154.9	122.7 191.3	122.3 180.8	123.7 175.4	123.9 164.7	123.5 166.3	122.1 169.2	122.3 169.5	122.0 171.9	120.3 177.2	121.2 181.8	122.8 178.6
Retail sale of automotive fuel in specialised stores	106.0	107.4	105.8	103.3	102.6	104.3	103.5	102.5	99.5	99.5	104.6	110.6	112.7





Table 4

Turnover Indices in 'Retail trade, except of motor vehicles and motorcycles' at constant prices

(Working day adjusted, 2010 = 100)

Francis c - 4 4	2011	2012	2013												
Economic activities	VIII	VIII	VIII	IX	X	XI	XII	Ι	II	III	IV	V	VI	VII	VIII
Retail trade, except of motor vehicles and motorcycles	105.3	114.3	120.7	116.9	117.2	111.2	122.3	95.7	94.1	105.1	109.0	109.4	113.1	125.3	126.1
Retail sale of food, beverages and tobacco Retail sale in non- specialised stores with food, beverages or tobacco	106.2	113.3	126.0	114.3	110.3	106.9	124.8	100.3	101.0	108.3	109.6	114.8	116.3	128.8	131.9
predominating Retail sale of food, beverages and tobacco in	105.9		123.7	112.5	107.7	104.1	121.8	99.9		107.5			113.6	126.0	128.5
specialised stores	108.8	112.8	139.1	125.7	125.6	124.3	144.0	102.8	102.7	113.3	118.3	121.9	132.5	144.8	152.9
Retail sale of non-food products (except fuel) of which:	105.8	113.8	117.4	118.4	122.6	117.0	132.7	95.9	94.3	106.0	111.7	110.6	112.8	120.9	119.6
Other retail sale in non-specialised stores	114.8	124.3	137.9	130.2	124.5	123.5	146.1	100.6	101.4	113.2	117.2	120.2	129.5	136.0	132.3
Retail sale of textiles, clothing, footwear and leather goods in	00.0	114.0	120.0	155.6	140.0	105 6	1.62.2	02.5	00.2	100.4	111.0	120.0	107.5	126.1	140.2
specialised stores Retail sale of audio and video equipment; hardware, paints and glass; electrical household appliances, etc. in specialised stores	98.2	114.2	139.9 117.9	155.6	148.9 127.3	125.6	162.2	93.5 79.9	88.2 79.4	109.4 90.8	111.9	120.0	127.5	136.1	140.3
Retail sale of computers, peripheral units and software; telecommunications equipment, etc. in specialised stores	106.6	106.7	101.0	101.6	105.0	102.5	111.4	89.7	90.1	102.9	103.1	100.2	101.7	110.9	106.6
Dispensing chemist; retail sale of medical and orthopaedic goods, cosmetic and toilet articles in	106.4	117.2	121.2	114.0	102 (101.7	120.0	105.0	110.4	100.5	100.0	120 6	117.1	100.5	100.4
specialised stores Retail sale via mail order houses or via		117.3		114.9	123.6	121.7	130.8	125.0		122.5					122.4
Internet Retail sale of automotive fuel in	112.0	132.9	134.0	151.1	182.9	198.1	196.9	165.2	167.6	175.4	170.6	165.7	172.6	180.1	162.1
specialised stores	103.3	117.6	119.6	119.1	114.8	103.5	92.7	87.6	81.7	97.2	99.7	97.0	109.3	131.1	132.9