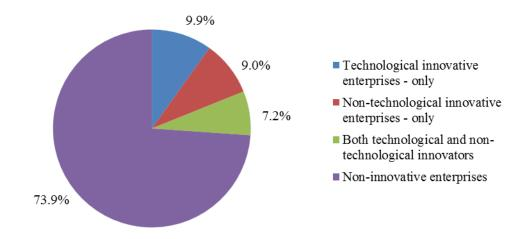




INNOVATION ACTIVITY DURING THE PERIOD 2012 - 2014

During the period 2012 - 2014 26.1% of the enterprises carried out an innovation activity. Of all enterprises 17.1% realized technological innovation (product innovation, process innovation, ongoing or abandoned innovation activity), while 16.3% implemented non-technological innovation (organizational and marketing innovation).



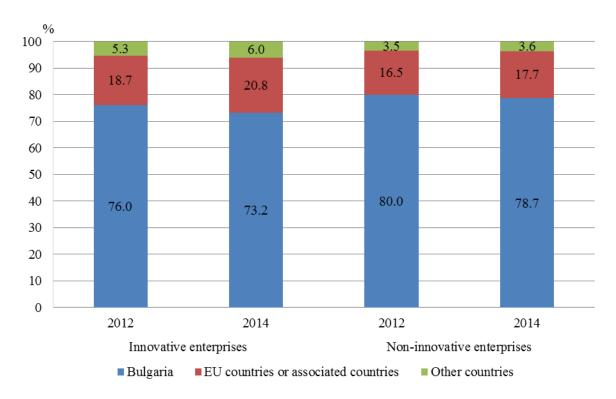


During the reference period 18.5% of all enterprises indicated as their main market other European Union and associated countries. Compared to the previous innovation survey (2010 - 2012) the increase was 1.4 percentage points. Among innovative companies this share was 20.8%, while in the non-innovative - 17.7% (Figure 2).





Figure 2. Structure of key geographic markets of enterprises



During the period 2012 - 2014 the innovation activity decreased by 1.3 percentage points compared to the previous survey. An increase was observed only in product innovation (0.1 percentage points), while a decrease was registered in marketing, organizational and process innovations - by 2.5, 1.6 and 0.1 percentage points (Figure 3).





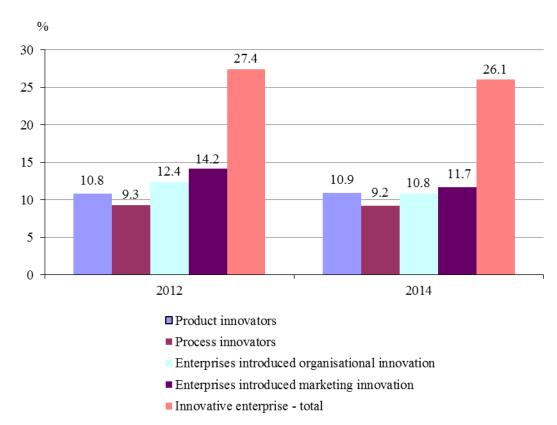


Figure 3. Innovative enterprises as a percentage of all enterprises

During the period 2012 - 2014 10.9% of the enterprises introduced to the market new or significantly improved goods or services (product innovation) and their turnover formed 22.8% of the total turnover in 2014. 52.4% of enterprises with product innovations realized an innovative product that was new to their market and 79.3% realized goods or services that were new only for their enterprise.

4.8% of turnover in industry and services in 2014 was due to new to the firm or new to the market products. 2.2% of the turnover of enterprises in 2014 resulted from new not only for the enterprise but also for the market product innovations, while 2.6% of turnover was a result of new products only for the enterprise.

During the observed period 9.2% of enterprises introduced new or significantly improved processes (process innovation) in their enterprise. 5.9% of enterprises implemented new or significantly improved methods of producing goods or services, 4.7% of businesses introduced new or significantly improved supporting activities and 2.3% - new or significantly improved logistics, delivery or distribution methods for inputs, goods or services.





10.8% of enterprises implemented new organisational methods in business practices, workplace organisation or external relations that have not been previously used (organizational innovation). Introduction of new methods of organising work responsibilities and decision making (7.5%) and implementation of new business practices for organising procedures (7.2%) were the types of organizational innovations which were reported most often.

During the reference period 11.7% of enterprises implemented new marketing concepts or strategies (marketing innovation). The largest share of enterprises implemented new media or techniques for product promotion with a share of 7.3%, followed by those using new methods of pricing goods or services - 6.2%.

Innovation activity during the period 2012 - 2014 was higher for enterprises engaged in industry (29.7%) than those providing services (21.9%). The largest share of innovators was in the group of large enterprises (250 and more employees) - 78.3%. Turnover of innovative enterprises constituted 57.8% of the turnover of all enterprises. The share of employees in innovative enterprises accounted at 53.8% of employees in all enterprises (Table 1).

1. Innovation activity during the period 2012 - 2014 by sectors and size classes

(Per cent) Innovative **Turnover of Employees in** innovative enterprises enterprises innovative enterprises **Total** 26.1 57.8 53.8 Industry 29.7 75.2 57.0 Services 41.2 48.7 21.9 10 - 49 employees 20.6 21.5 22.8 50 - 249 employees 38.8 45.3 42.4 250 or more employees 78.3 88.88 80.4

28.9% of all enterprises in 2014 had more than one quarter of employees with tertiary education. In innovative companies this share was 39.1%, while in enterprises without innovation activities - 25.3%.

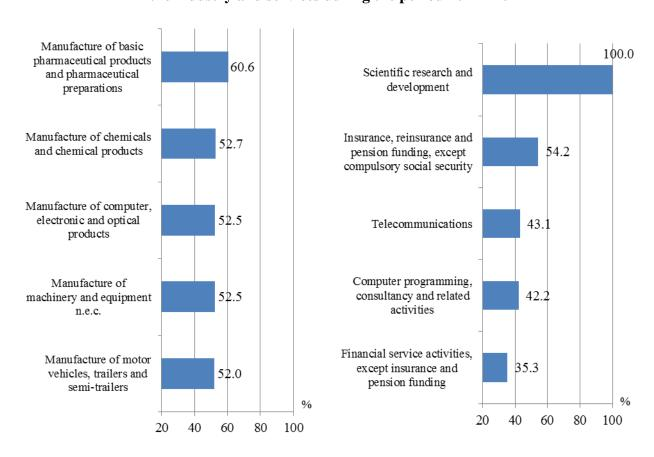
The economic activity that had the highest percentage of innovating companies in the Industry was 'Manufacture of basic pharmaceutical products and pharmaceutical preparations' (60.6%), while with the lowest share was 'Mining of coal and lignite' - 7.1%.

In the Service sector on the first place was 'Scientific research and development (R&D)' in which all enterprises were innovative as R&D is a kind of innovation. 'Land transport and transport via pipelines' ranked last with 8.7 % share of innovative enterprises in all enterprises.





Figure 4. Economic activities with the highest innovation activity share in the industry and services during the period 2012 - 2014



Of the enterprises with technological innovation 20.6% were involved in innovation co-operation with other enterprises, scientific organizations and other partners as for large enterprises (with 250 or more employees) this share was 32.3%.

Public funding to support their innovation activity received 30.3% of all technological innovators in the period 2012 - 2014.





Methodological notes

The statistical survey on innovation activity is conducted every even year and the observation period covered by the survey is the three-year period.

Units of observation are all enterprises of non-financial and financial sector with 10 or more employees engaged primarily in the following economic activities (NACE rev.2): Mining and quarrying; Manufacturing; Electricity, gas, steam and air conditioning supply; Water supply; sewerage, waste management and remediation activities; Wholesale trade, except of motor vehicles and motorcycles; Transportation and storage; Information and communication; Financial and insurance activities; Architectural and engineering activities; technical testing and analysis; Scientific research and development; Advertising and market research.

An innovation is the implementation of a new or significantly improved product (good or service) or process, a new marketing method, or a new organizational method in business practices, workplace organization or external relations. Innovations are based on the results of new technological developments, new combinations of existing technology or the utilization of other knowledge acquired by an enterprise.

Innovations may be developed by the innovating enterprise or by another enterprise. However, purely selling innovations wholly produced and developed by other enterprises is not included as an innovation activity. Innovations should be new to the enterprise concerned. For product innovations they do not necessarily have to be new to the market and for process innovations the enterprise does not necessarily have to be the first one to have introduced the process.