

INDUSTRIAL PRODUCTION INDICES IN FEBRUARY 2022¹

According to the preliminary data in February 2022 the Industrial Production Index², seasonally adjusted³, decreased by 0.8% compared to January 2022.

In February 2022, the calendar adjusted⁴ Industrial Production Index rose by 14.5% in comparison with the same month of 2021.

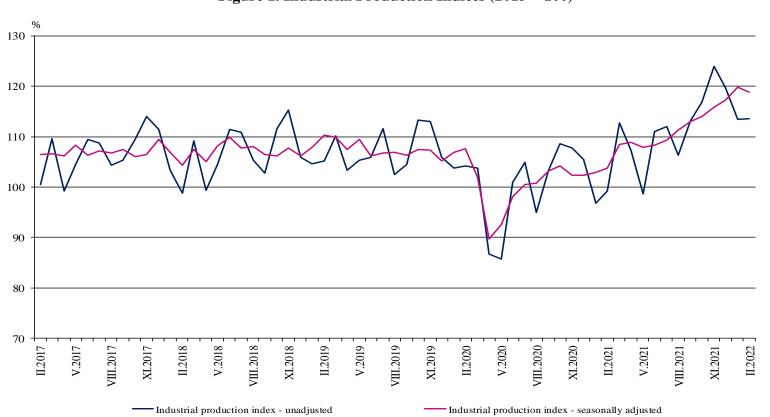


Figure 1. Industrial Production Indices (2015 = 100)

¹ February 2022 data are preliminary. The final data on Industrial Production and Turnover Indices for January 2022 can be found on the NSI website: http://www.nsi.bg/en.

² The Monthly Industrial Production and Industrial Turnover Indices measure changes in production and turnover values of industrial enterprises. This information can be used to access the current economic development and for short-term forecasts. Indices do not measure the actual production level; they aim to measure the average change in the value of production between two points in time. Indices are compiled based on information collected through a representative sampling survey on industrial enterprises. The sample covers enterprises with an annual turnover of more than 97% of the total turnover in the industry.

Industrial production indices are calculated at constant base year that is to say they are weighted with the structure of the value added at factor costs in the base year.

³ Seasonal adjustment is a statistical method, which eliminates the seasonal component of the time series.

⁴ Calendar adjustment is an adjustment for variations caused by calendar effects, different number of calendar and working days in the months, national holidays and outliers (for example, the presence of more non-working days in May could contribute to the decline in production in some activities).

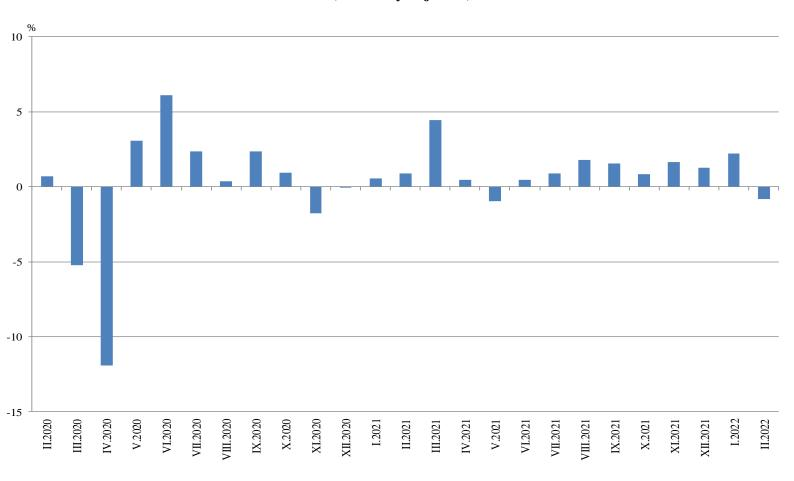
Monthly changes

In February 2022, compared to January 2022, the seasonally adjusted Industrial Production Index decreased in the mining and quarrying industry by 5.3%, in the electricity, gas, steam and air conditioning supply by 0.8% and in the manufacturing by 0.6%.

The most significant decrease in the manufacturing was seen in the manufacture of beverages by 13.9%, in the manufacture of tobacco products by 11.4%, in the printing and reproduction of recorded media by 7.1%, in the manufacture of basic pharmaceutical products and pharmaceutical preparations by 6.6%, in the manufacture of computer, electronic and optical products and in manufacture of fabricated metal products, except machinery and equipment by 6.2%.

A major growth was seen in the manufacture of other transport equipment by 17.5% and in the manufacture of motor vehicles, trailers and semi-trailers by 8.7%.

Figure 2. Changes of Industrial Production Indices compared to the previous month (Seasonaly adjusted)



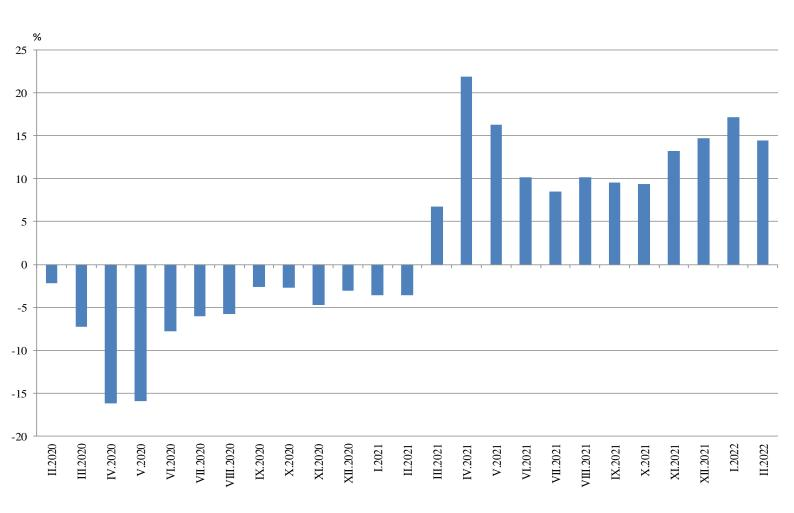
Annual changes

On an annual basis in February 2022, Industrial Production Index calculated from calendar adjusted data rose in the electricity, gas, steam and air conditioning supply by 28.7%, in the mining and quarrying industry by 16.9%, and in the manufacturing by 11.9%.

The most significant growth in the manufacturing compared to the same month of the previous year was registered in the other manufacturing by 59.6%, in the manufacture of wood and of products of wood and cork, except furniture; manufacture of articles of straw and plaiting materials by 30.4%, in the manufacture of beverages by 29.4%, in the manufacture of computer, electronic and optical products by 25.9%, in the in the manufacture of chemicals and chemical products by 24.9% and in the manufacture of other transport equipment by 24.7%.

A major decrease was seen in the manufacture of tobacco products - by 12.2%.

Figure 3. Changes of Industrial Production Indices compared to the same month of the previous year (Calendar adjusted)



Annex

Table 1

(Per cent)

Changes of Industrial Production Indices compared to the previous month¹

	NACE.BG -		2021	2022			
Economic activities	2008	IX	X	XI	XII	I	II*
Industry	B_TO_E36	1.5	0.8	1.6	1.3	2.2	-0.8
Mining and quarrying	В	-0.7	-7.6	8.6	-0.7	10.0	-5.3
Mining of coal and lignite	B05	11.8	5.1	0.9	-2.7	15.6	1.6
Extraction of crude petroleum and natural gas	B06						
Mining of metal ores	B07	-5.1	-18.1	23.5	0.6	-5.8	-7.5
Other mining and quarrying	B08	7.9	-7.2	4.6	3.3	8.3	-5.1
Mining support service activities	B09						
Manufacturing	C	0.8	-0.2	1.1	2.2	3.3	-0.6
Manufacture of food products	C10	0.4	2.2	0.5	0.6	6.0	-2.4
Manufacture of beverages	C11	-3.4	3.7	4.8	-7.8	58.1	-13.9
Manufacture of tobacco products	C12	17.3	-23.3	5.7	-21.0	34.8	-11.4
Manufacture of textiles	C13	-2.7	4.0	-8.7	12.1	-5.9	-3.9
Manufacture of wearing apparel	C14	-3.8	3.5	2.6	2.2	2.8	-3.4
Manufacture of leather and related products	C15	1.3	2.1	3.1	1.0	4.4	-1.9
Manufacture of wood and of products of wood and							
cork, except furniture; manufacture of articles of straw and plaiting materials	C16	-1.7	-11.5	0.2	11.7	7.8	0.3
Manufacture of paper and paper products	C17	1.3	-2.5	-2.5	3.8	-3.3	-1.2
Printing and reproduction of recorded media	C18	-7.2	4.6	2.2	-3.6	0.7	-7.1
Manufacture of coke and refined petroleum products	C19						
Manufacture of chemicals and chemical products	C20	-0.8	9.0	4.3	3.9	9.9	-4.1
Manufacture of basic pharmaceutical products and	C21	-10.7	4.8	0.7	0.2	-0.6	-6.6
pharmaceutical preparations							
Manufacture of rubber and plastic products	C22	-6.5	-0.5	-1.2	4.8	5.5	-3.1
Manufacture of other non-metallic mineral products	C23	-1.3	-0.4	4.7	-8.1	13.3	1.4
Manufacture of basic metals	C24	-0.2	9.9	-0.1	5.8	2.7	1.9
Manufacture of fabricated metal products, except machinery and equipment	C25	12.1	-5.4	0.4	1.0	8.9	-6.2
Manufacture of computer, electronic and optical products	C26	5.5	17.8	-3.6	-23.6	24.0	-6.2
Manufacture of electrical equipment	C27	3.2	-5.6	1.5	2.6	1.8	0.8
Manufacture of machinery and equipment n.e.c.	C28	-2.2	4.0	0.4	0.3	6.0	-0.5
Manufacture of motor vehicles, trailers and semi-	C26	-2.2	4.0	0.4	0.5	0.0	-0.5
trailers	C29	-20.0	-10.9	18.8	25.1	-11.8	8.7
Manufacture of other transport equipment	C30	32.8	-10.0	-3.3	17.2	-19.6	17.5
Manufacture of furniture	C31	6.0	1.6	-1.8	-4.0	14.2	-1.4
Other manufacturing	C32	13.2	-22.1	32.8	14.3	-10.9	2.5
Repair and installation of machinery and equipment	C33	12.2	-4.9	-18.5	24.9	-4.1	1.9
Electricity, gas, steam and air conditioning supply	D	8.1	10.1	-2.9	-4.0	-4.2	-0.8
Electricity, gas, steam and air conditioning supply	D35	8.1	10.1	-2.9	-4.0	-4.2	-0.8

¹ Seasonally adjusted.

^{*} Preliminary data.

[&]quot;.." - Confidential data.

Table 2
Changes of Industrial Production Indices compared to the same month of the previous year¹

	T	ı			Т		(Per cent)
Economic activities	NACE.BG -		2021	2022			
Economic activities	2008	IX	X	XI	XII	I	П*
Industry	B_TO_E36	9.5	9.4	13.2	14.7	17.2	14.5
Mining and quarrying	В	20.0	18.9	41.6	22.9	53.5	16.9
Mining of coal and lignite	B05	75.7	81.8	98.8	76.4	128.0	108.7
Extraction of crude petroleum and natural gas	B06						
Mining of metal ores	B07	-5.7	-16.4	39.0	5.6	33.4	-15.9
Other mining and quarrying	B08	35.2	24.7	9.2	1.3	10.8	8.4
Mining support service activities	B09						
Manufacturing	\mathbf{C}	5.7	3.1	5.7	9.5	12.1	11.9
Manufacture of food products	C10	6.4	7.7	8.4	11.1	9.5	8.8
Manufacture of beverages	C11	-39.9	-35.5	-25.0	-17.2	38.6	29.4
Manufacture of tobacco products	C12	37.0	-3.4	-2.2	-33.9	27.1	-12.2
Manufacture of textiles	C13	26.4	22.0	16.8	28.1	9.0	1.3
Manufacture of wearing apparel	C14	-1.2	2.4	12.4	16.9	13.3	7.7
Manufacture of leather and related products	C15	-2.7	-9.6	2.0	15.9	23.3	17.6
Manufacture of wood and of products of wood and cork, except furniture; manufacture of articles of straw and plaiting materials	C16	20.7	4.6	-1.1	13.0	16.8	30.4
Manufacture of paper and paper products	C17	29.0	16.0	6.3	19.6	7.7	6.5
Printing and reproduction of recorded media	C18	12.2	15.9	22.6	17.2	9.7	-0.6
Manufacture of coke and refined petroleum products	C19						
Manufacture of chemicals and chemical products	C20	8.5	14.4	20.1	26.1	38.8	24.9
Manufacture of basic pharmaceutical products and pharmaceutical preparations	C21	2.2	3.6	5.9	1.7	7.8	3.1
Manufacture of rubber and plastic products	C22	-3.7	-4.8	-4.3	-2.0	5.0	-1.3
Manufacture of other non-metallic mineral products	C23	9.2	10.8	11.8	7.6	18.2	20.3
Manufacture of basic metals	C24	-22.2	1.0	-4.2	-6.2	4.7	8.0
Manufacture of fabricated metal products, except machinery and equipment	C25	-2.7	-11.5	-2.8	0.0	-4.9	-1.7
Manufacture of computer, electronic and optical products	C26	58.4	71.0	50.4	16.2	28.9	25.9
Manufacture of electrical equipment	C27	15.5	2.3	8.1	6.3	3.8	8.8
Manufacture of machinery and equipment n.e.c.	C28	7.3	14.3	16.4	10.7	19.8	21.2
Manufacture of motor vehicles, trailers and semi- trailers	C29	-25.3	-42.9	-26.8	-9.7	-10.6	0.7
Manufacture of other transport equipment	C30	40.9	14.1	8.3	64.9	-0.1	24.7
Manufacture of furniture	C31	1.8	1.7	4.0	-1.3	7.6	9.1
Other manufacturing	C32	49.8	17.4	65.5	111.8	82.0	59.6
Repair and installation of machinery and equipment	C33	30.1	14.7	-17.7	31.3	12.6	7.1
Electricity, gas, steam and air conditioning supply	D	29.4	52.4	47.3	36.8	28.9	28.7
Electricity, gas, steam and air conditioning supply	D35	29.4	52.4	47.3	36.8	28.9	28.7

¹ Calendar adjusted.

^{*} Preliminary data.

[&]quot;.." - Confidential data.

Table 3

Industrial Production Indices (Seasonally adjusted, 2015 = 100)

T		NACE.BG -							
B 110.7 116.4 109.8 113.4 117.7 106.4 124.6 123.8 114.3 124.1 123.3 135.6 123.8 B05 62.6 87.1 84.9 78.6 84.8 74.3 97.5 109.1 114.6 115.6 112.5 130.0 133.0 B06	VIII IX X Y	VII V	VI	V	IV	Ш	II	I	2008
B05 62.6 87.1 84.9 78.6 84.8 74.3 97.5 109.1 114.6 115.6 112.5 130.0 133.0 B06 .	113.0 114.0 115.8 117	111.3 11	109.3	108.4	107.9	109.0	108.5	103.8	B_TO_E36
B06 .	123.8 114.3 124.1 123	124.6 12	106.4	117.7	113.4	109.8	116.4	110.7	В
B07 140.2 131.0 120.5 120.7 144.4 119.7 140.2 133.0 108.9 134.6 135.4 127.5 117.5 117.5 B08 138.3 151.9 147.0 148.7 142.1 146.5 135.5 146.1 135.6 141.8 146.4 158.5 150.0 B09 <	109.1 114.6 115.6 112	97.5 10	74.3	84.8	78.6	84.9	87.1	62.6	
B08 138.3 151.9 147.0 148.7 142.1 146.5 135.5 146.1 135.6 141.8 146.4 158.5 150 B09									
B09 .									
C 111.7 116.5 115.9 114.8 115.1 115.2 116.4 117.2 117.0 118.3 121.0 125.0 124.0 C10 110.3 111.9 116.7 114.9 110.6 114.2 111.7 112.1 114.6 115.2 115.9 122.8 119.0 C11 63.3 63.4 66.8 64.6 62.0 66.9 64.4 62.2 64.5 67.6 62.3 98.6 88.0 C12 36.1 36.2 41.7 40.2 49.3 48.9 35.8 42.0 32.2 34.1 26.9 36.3 33.0	146.1 135.6 141.8 146	135.5 14	146.5	142.1	148.7	147.0	151.9		
C10 110.3 111.9 116.7 114.9 110.6 114.2 111.7 112.1 114.6 115.2 115.9 122.8 119.0 C11 63.3 63.4 66.8 64.6 62.0 66.9 64.4 62.2 64.5 67.6 62.3 98.6 84.0 C12 36.1 36.2 41.7 40.2 49.3 48.9 35.8 42.0 32.2 34.1 26.9 36.3 33.0									
C11 63.3 63.4 66.8 64.6 62.0 66.9 64.4 62.2 64.5 67.6 62.3 98.6 84.6 C12 36.1 36.2 41.7 40.2 49.3 48.9 35.8 42.0 32.2 34.1 26.9 36.3 33.2									
C12 36.1 36.2 41.7 40.2 49.3 48.9 35.8 42.0 32.2 34.1 26.9 36.3 32.2									
CIS 114.4 103.6 111.4 103.5 111.2 110.2 123.3 121.6 120.0 113.0 124.7 122.0 11									
C14 71.2 72.0 72.0 69.5 69.5 69.1 74.0 71.2 73.7 75.7 77.4 79.5 76									
C15 69.5 70.8 74.1 70.1 69.2 71.9 69.6 70.5 72.0 74.2 75.0 78.2 76									
C16 74.0 81.3 84.6 89.4 80.8 84.2 90.8 89.2 79.0 79.2 88.5 95.4 95.									
C17 96.7 100.1 98.7 96.5 103.1 106.2 108.4 109.7 107.0 104.3 108.3 104.8 103									
C18 111.1 118.1 114.8 110.0 117.1 118.4 125.9 116.8 122.2 124.8 120.3 121.2 117.	116.8 122.2 124.8 120	125.9 11	118.4	117.1	110.0	114.8	118.1	111.1	
C19									
C20 118.9 118.1 102.0 111.9 122.2 123.1 120.1 119.2 130.0 135.6 140.9 154.8 144									
C21 110.8 125.5 111.9 116.8 111.0 118.9 132.0 117.9 123.5 124.4 124.7 123.9 11:									
C22 151.1 146.4 152.3 149.1 150.4 141.0 151.8 142.0 141.3 139.6 146.2 154.2 149.1									
C23 112.6 115.3 111.4 120.4 118.0 118.2 123.8 122.2 121.7 127.4 117.1 132.7 134	122.2 121.7 127.4 117	123.8 12	118.2	118.0	120.4	111.4	115.3	112.6	C23
C24 110.0 114.7 118.3 110.8 108.1 94.1 96.0 95.8 105.3 105.3 111.4 114.3 110	95.8 105.3 105.3 111	96.0	94.1	108.1	110.8	118.3	114.7	110.0	C24
C25 121.7 121.5 134.6 132.4 120.8 133.6 109.1 122.2 115.7 116.1 117.2 127.7 119	122.2 115.7 116.1 117	109.1 12	133.6	120.8	132.4	134.6	121.5	121.7	C25
C26 188.1 202.6 204.8 215.1 209.9 213.2 224.3 236.5 278.7 268.7 205.4 254.7 239	236.5 278.7 268.7 205	224.3 23	213.2	209.9	215.1	204.8	202.6	188.1	C26
C27 142.6 148.6 158.8 154.2 150.4 147.0 148.9 153.6 145.0 147.1 150.9 153.7 154.2	153.6 145.0 147.1 150	148.9 15	147.0	150.4	154.2	158.8	148.6	142.6	C27
C28 106.3 112.8 110.8 111.7 121.0 116.4 118.7 116.1 120.8 121.3 121.7 129.1 129.1	116.1 120.8 121.3 121	118.7 11	116.4	121.0	111.7	110.8	112.8	106.3	C28
C29 148.4 150.3 133.6 114.3 134.5 119.3 144.9 116.0 103.4 122.8 153.7 135.6 14	116.0 103.4 122.8 153	144.9 11	119.3	134.5	114.3	133.6	150.3	148.4	C29
C30 196.4 215.2 233.6 189.4 264.7 258.5 190.2 252.5 227.2 219.6 257.3 206.9 24:	252.5 227.2 219.6 257	190.2 25	258.5	264.7	189.4	233.6	215.2	196.4	C30
C31 108.1 106.1 105.2 104.1 106.4 107.3 102.2 108.3 110.0 108.0 103.7 118.4 110	108.3 110.0 108.0 103	102.2	107.3	106.4	104.1	105.2	106.1	108.1	C31
C32 115.4 111.8 139.5 116.0 128.4 140.8 150.3 170.2 132.7 176.2 201.3 179.4 183	170.2 132.7 176.2 201	150.3 17	140.8	128.4	116.0	139.5	111.8	115.4	C32
C33 107.4 115.0 107.4 112.0 105.8 101.0 108.1 121.2 115.2 93.9 117.3 112.5 114	121.2 115.2 93.9 117	108.1 12	101.0	105.8	112.0	107.4	115.0	107.4	C33
D 72.9 78.9 81.4 79.2 78.8 87.8 88.9 96.1 105.9 102.8 98.7 94.6 93		100.1							
35 72.9 78.9 81.4 79.2 78.8 87.8 88.9 96.1 105.9 102.8 98.7 94.6 92.	96.1 105.9 102.8 98		87.8	78.8	79.2	81.4	78.9	72.9	D

^{*} Preliminary data. ,..." - Confidential data.

Table 4

Industrial Production Indices (Calendar adjusted, 2015 = 100)

NACE.BG -	2019	2020						2021						202	2
2008	II	II	II	III	IV	V	VI	VII	VIII	IX	X	XI	XII	I	П*
B_TO_E36	105.8	103.5	99.8	111.6	105.4	102.4	110.1	112.2	106.6	113.2	119.0	122.8	119.7	116.1	114.2
В	106.7	106.3	105.5	112.1	101.8	106.0	113.8	103.6	122.3	129.3	127.6	134.1	133.6	132.6	123.3
B05	100.2	87.6	64.7	79.5	66.9	61.0	66.2	66.0	94.0	114.8	136.0	129.1	129.1	144.1	135.0
B06										••					
B07	121.2	128.6	140.2	131.0	120.5	120.7	144.4	119.7	140.2	133.0	108.9	134.6	135.4	127.5	117.9
B08	91.6	80.3	108.7	143.2	143.8	152.7	153.1	156.4	143.2	158.6	150.0	159.7	148.5	110.8	117.8
B09		••													
C	109.3	109.8	104.7	118.3	114.3	112.9	120.8	120.9	110.9	118.3	123.9	125.4		115.1	117.2
C10	96.4	98.4	97.1	111.9	110.5	113.0	113.7	115.7	112.1	117.8	125.9	122.2	120.0	109.9	105.7
C11	75.5	81.0	45.8	57.8	61.3	67.3	73.9	84.2	81.4	69.3	60.3	60.9	62.3	63.2	59.3
C12	21.9	24.1	22.5	36.2	44.8	46.6	60.2	62.7	32.8	44.7	35.2	38.5	26.9	20.6	19.7
C13	90.8	102.2	116.1	115.3	112.3	114.6	121.7	112.4	100.7	118.2	135.8	118.7	115.6	112.1	117.6
C14	84.4	79.8	72.8	70.5	64.5	61.4	72.9	79.7	72.3	69.7	74.5	76.5	74.3	86.5	78.4
C15	96.5	89.3	66.4	74.5	70.7	63.8	72.4	85.7	56.9	67.5	77.1	80.4	69.9	84.0	78.1
C16	71.5	70.6	64.6	79.0	84.0	91.3	85.9	90.5	90.7	94.2	84.7	84.2	84.2	81.0	84.2
C17	94.5	95.8	95.0	104.0	96.8	95.4	105.1	107.2	107.6	109.3	110.0	105.5	105.1	103.7	101.2
C18	112.0	105.5	103.6	119.0	113.1	109.9	120.2	119.2	120.1	112.8	130.8	142.3	122.2	108.3	102.9
C19										••					
C20	112.0	116.8	112.9	128.4	102.0	110.8	127.0	126.7	116.1	117.3	133.1	137.9	138.1	145.5	141.0
C21	110.8	98.7	98.6	140.5	110.2	113.8	113.9	119.2	121.4	112.4	124.6	137.9	130.1	121.4	101.7
C22	130.1	130.7	145.4	153.5	147.5	145.4	156.2	148.1	147.4	144.8	155.4	144.5	128.6	142.6	143.6
C23	95.3	98.4	91.2	112.5	114.4	129.4	127.5	128.8	130.8	131.3	136.1	138.8	103.1	95.1	109.7
C24	110.4	112.0	108.6	123.3	123.3	106.6	104.7	95.7	86.7	86.4	108.8	112.7	107.2	120.6	117.3
C25	121.3	123.2	111.4	123.4	130.9	127.7	128.1	143.8	105.7	125.7	119.9	127.1	128.0	97.2	109.5
C26	146.4	152.2	178.5	211.7	198.0	205.3	216.4	213.6	197.0	226.8	311.5	300.8	207.7	245.8	224.8
C27	124.1	130.6	140.3	156.5	156.8	147.2	157.6	150.8	134.2	158.8	157.6	159.4	133.6	146.2	152.7
C28	118.0	109.6	102.2	117.8	114.2	108.0	129.2	121.2	103.2	115.7	128.0	130.0	115.9	119.6	123.8
C29	148.3	154.5	150.4	159.9	134.3	112.4	139.6	115.2	125.9	114.9	109.1	134.4	138.6	136.0	151.5
C30	177.4	204.9	208.4	253.8	258.3	188.8	287.0	250.0	145.4	224.8	225.6	230.8	217.6	185.8	259.8
C31	97.8	96.1	99.0	107.4	100.3	100.5	111.2	112.8	99.6	111.5	120.1	116.6	100.5	106.8	108.0
C32	146.4	183.6	104.4	112.3	134.7	111.4	143.1	142.7	149.6	181.5	142.5	192.8	182.8	159.9	166.6
C33	124.9	109.4	92.2	116.0	96.5	103.7	109.1	103.7	104.8	127.4	120.4	104.9	156.3	81.0	98.7
D	91.8	83.2	78.5	87.4	71.8	62.8	66.9	81.8	82.4	86.7	99.5	111.4	125.2	117.3	101.0
D35	91.8	83.2	78.5	87.4	71.8	62.8	66.9	81.8	82.4	86.7	99.5	111.4	125.2	117.3	101.0

^{*} Preliminary data. ,..." - Confidential data.