



INDUSTRIAL PRODUCTION INDICES IN DECEMBER 2018¹

According to the preliminary data the Industrial Production Index², seasonally adjusted³, decreased by 2.3% in December 2018 as compared to November 2018.

In December 2018 the working day adjusted⁴ Industrial Production Index fall by 3.8% in comparison with the same month of 2017.

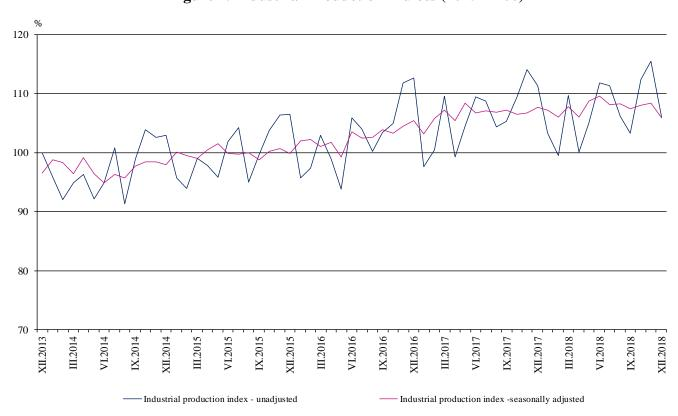


Figure 1. Industrial Production Indices (2015 = 100)

¹ December 2018 data are preliminary. The final data on Industrial Production and Turnover Indices for November 2018 can be found on the NSI website: http://www.nsi.bg/en.

² Monthly Industrial Production and Industrial turnover indices measure changes in production and turnover values of industrial enterprises. This information can be used to access the current economic development and for short-term forecasts. Indices do not measure the actual production level, it aims to measure the average change in value of production between two points of time.

Indices are compiled on the base of information collected through representative sampling survey on industrial enterprises. The sample covers enterprises with annual turnover more than 97% of total turnover in industry.

Industrial production indices are calculated at constant base year that is to say they are weighted with the structure of the value added at factor costs in the base year.

³ Seasonal adjustment is a statistical method, which eliminates the seasonal component of time series.

⁴ Working day adjustment is an adjustment for variations caused by calendar effects, different number of calendar and working days in the months, national holydays and outliers (for example the presence of more non-working days in May could contribute to the decline in the production in some activities).



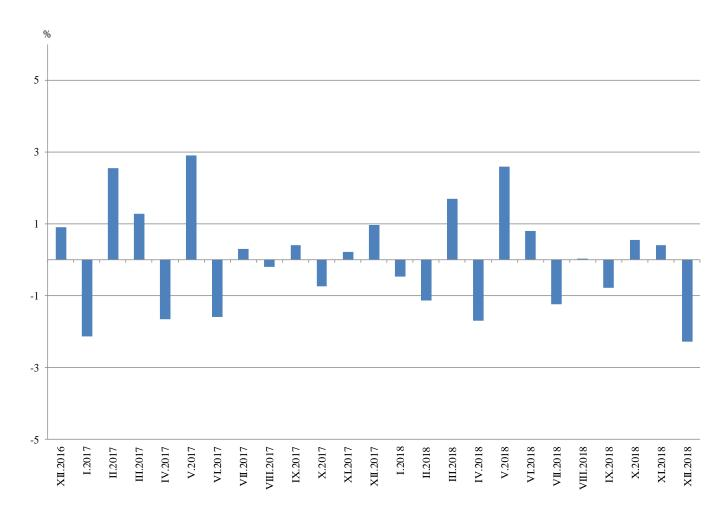


Monthly comparisons

In December 2018 as compared to November 2018, the seasonally adjusted Industrial Production Index decreased in the manufacturing by 2.7%, while the production rose in the mining and quarrying industry by 1.2%, and in the electricity, gas, steam and air conditioning supply by 0.9%.

The most significant production decreases in the manufacturing were registered in the manufacture of motor vehicles, trailers and semi-trailers by 25.4%, in the manufacture of fabricated metal products, except machinery and equipment by 25.0%, in the manufacture of other transport equipment by 24.5%, in the manufacture of beverages by 9.0%. There were increases in the manufacture of tobacco products by 9.3%, in the manufacture of chemicals and chemical products by 9.2%, in the manufacture of basic metals by 5.9%.

Figure 2. Changes of Industrial Production Indices compared to the previous month (Seasonaly adjusted)





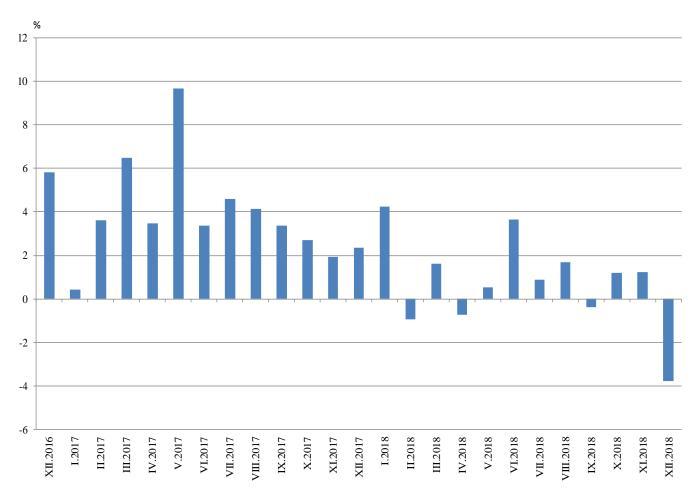


Annual comparisons

On annual basis in December 2018 Industrial Production Index calculated from working day adjusted data went down in the manufacturing by 4.4%, and in the electricity, gas, steam and air conditioning supply by 3.6%, while in the mining and quarrying industry the production remained at the level of December 2017.

In the manufacturing, the more considerable decreases compared to the same month of the previous year were registered in the manufacture of fabricated metal products, except machinery and equipment by 25.5%, in the manufacture of wearing apparel by 15.4%, in the manufacture of leather and related products by 15.0%, in the manufacture of motor vehicles, trailers and semi-trailers by 14.2%. Increases were seen in the manufacture of tobacco products by 33.8%, in the manufacture of other transport equipment by 22.0%, in the manufacture of rubber and plastic products by 12.6%, in the manufacture of basic pharmaceutical products and pharmaceutical preparations by 10.2%.

Figure 3. Changes of Industrial Production Indices compared to the same month of the previous year (Working day adjusted)







Annex Table 1 Changes of Industrial Production Indices compared to the previous $\mathrm{month}^{1,2}$

(Per cent)

	1						(Per cent)		
Economic activities	NACE.BG -	2018							
Economic activities	2008	VII	VIII	IX	X	XI	XII		
Industry	B_TO_E36	-1.2	0.0	-0.8	0.6	0.4	-2.3		
Mining and quarrying	В	-17.7	-2.0	4.6	-0.5	3.3	1.2		
Mining of coal and lignite	B05	-20.6	-3.5	-11.1	28.2	-4.2	12.3		
Extraction of crude petroleum and natural gas	B06								
Mining of metal ores	B07	-18.4	-7.8	17.8	-10.4	8.9	-6.6		
Other mining and quarrying	B08	-13.8	8.2	10.0	-9.0	-1.9	-8.9		
Mining support service activities	B09								
Manufacturing	\mathbf{C}	-0.4	0.7	-1.2	0.6	-0.3	-2.7		
Manufacture of food products	C10	0.7	-0.8	-0.6	-1.9	0.1	3.8		
Manufacture of beverages	C11	-6.7	5.4	1.8	1.9	1.6	-9.0		
Manufacture of tobacco products	C12	-16.2	-10.8	12.0	26.6	-10.3	9.3		
Manufacture of textiles	C13	7.3	0.5	-5.1	2.6	-0.5	3.9		
Manufacture of wearing apparel	C14	1.2	-0.2	-3.4	-3.6	3.0	-7.1		
Manufacture of leather and related products	C15	-3.8	-3.0	1.2	1.5	-0.1	-6.2		
Manufacture of wood and of products of wood and cork, except furniture; manufacture of articles of straw and plaiting materials	C16	-1.9	-2.3	6.0	-4.5	-1.2	1.7		
Manufacture of paper and paper products	C17	-1.3	-2.0	0.1	7.0	-7.6	-0.1		
Printing and reproduction of recorded media	C18	-2.3	4.2	-3.9	4.1	-4.8	-1.0		
Manufacture of coke and refined petroleum products	C19								
Manufacture of chemicals and chemical products	C20	-3.2	3.9	-8.1	14.8	-15.6	9.2		
Manufacture of basic pharmaceutical products and	C21	3.4	-0.5	13.1	-10.1	5.6	2.0		
pharmaceutical preparations Manufacture of rubber and plastic products	C22	2.0	-5.9	4.2	1.9	4.1	1.8		
Manufacture of other non-metallic mineral products	C23	-1.7	1.6	-3.3	7.8	-0.4	-1.8		
Manufacture of basic metals	C24	1.4	1.5	-5.9	-4.4	6.1	5.9		
Manufacture of fabricated metal products, except machinery and equipment	C25	15.9	-6.9	-18.1	11.7	2.0	-25.0		
Manufacture of computer, electronic and optical products	C26	1.4	2.4	3.3	-3.1	-6.2	-1.5		
Manufacture of electrical equipment	C27	-2.9	11.2	-5.5	1.1	3.0	-3.1		
Manufacture of machinery and equipment n.e.c.	C28	-0.4	1.1	3.4	2.8	-0.3	-3.4		
Manufacture of motor vehicles, trailers and semi- trailers	C29	-4.6	0.4	3.1	2.2	2.5	-25.4		
Manufacture of other transport equipment	C30	-7.0	-7.4	8.5	31.0	-0.2	-24.5		
Manufacture of furniture	C31	0.3	-5.7	3.1	-1.4	0.3	-3.7		
Other manufacturing Repair and installation of machinery and	C32 C33	-5.3 -9.7	-3.4 16.3	-0.1 -7.2	-11.7 -4.2	24.6 -4.3	-0.1 -2.7		
equipment									
Electricity, gas, steam and air conditioning supply	D	-0.5	1.3	-2.4	-2.1	0.7	0.9		
Electricity, gas, steam and air conditioning supply	D35	-0.5	1.3	-2.4	-2.1	0.7	0.9		

¹ Seasonally adjusted. ² '...' - Confidential data.





Table 2
Changes of Industrial Production Indices compared to the same month of the previous year^{1,2}

(Per cent)

Economic activities	NACE.BG -		2018							
Economic activities	2008	VII	VIII	IX	X	XI	XII			
Industry	B_TO_E36	0.9	1.7	-0.4	1.2	1.2	-3.8			
Mining and quarrying	В	-8.8	-17.3	-10.9	-7.2	-2.6	0.0			
Mining of coal and lignite	B05	-12.5	-18.1	-26.6	-2.8	7.1	11.4			
Extraction of crude petroleum and natural gas	B06									
Mining of metal ores	B07	-2.9	-16.9	-1.8	-11.0	-3.2	-2.1			
Other mining and quarrying	B08	12.9	19.4	29.3	12.5	-1.3	-6.4			
Mining support service activities	B09									
Manufacturing	C	2.0	4.3	1.2	2.2	2.0	-4.4			
Manufacture of food products	C10	-3.3	-0.2	-1.6	-4.6	-4.8	-5.8			
Manufacture of beverages	C11	-4.9	8.9	5.3	5.2	18.1	-1.6			
Manufacture of tobacco products	C12	-13.3	-37.1	-24.2	25.7	6.2	33.8			
Manufacture of textiles	C13	2.8	5.5	-6.1	-0.8	-6.5	2.1			
Manufacture of wearing apparel	C14	-3.7	-0.9	-8.2	-12.1	-9.8	-15.4			
Manufacture of leather and related products	C15	10.2	1.3	-0.3	2.0	7.0	-15.0			
Manufacture of wood and of products of wood and cork, except furniture; manufacture of articles of straw and plaiting materials	C16	-9.4	-7.9	-4.6	-9.1	-11.2	-12.2			
Manufacture of paper and paper products	C17	4.1	-1.8	-0.7	6.4	-3.4	4.0			
Printing and reproduction of recorded media	C18	-3.7	7.9	1.7	4.9	1.5	1.2			
Manufacture of coke and refined petroleum products	C19									
Manufacture of chemicals and chemical products	C20	-8.4	-8.7	-9.9	4.7	-14.6	-9.4			
Manufacture of basic pharmaceutical products and pharmaceutical preparations	C21	4.8	5.3	26.7	13.7	9.1	10.2			
Manufacture of rubber and plastic products	C22	16.9	1.7	5.2	7.6	13.1	12.6			
Manufacture of other non-metallic mineral products	C23	4.7	4.7	2.6	8.0	6.1	6.7			
Manufacture of basic metals	C24	9.8	14.8	-12.4	-16.6	-5.5	-1.6			
Manufacture of fabricated metal products, except machinery and equipment	C25	-6.7	-2.6	-13.2	-10.0	-5.3	-25.5			
Manufacture of computer, electronic and optical products	C26	14.5	12.0	31.8	12.5	2.4	3.6			
Manufacture of electrical equipment	C27	7.4	26.2	8.4	9.9	17.9	6.3			
Manufacture of machinery and equipment n.e.c.	C28	-1.8	0.1	3.7	4.4	4.2	-3.7			
Manufacture of motor vehicles, trailers and semi- trailers	C29	16.9	23.0	16.3	12.6	17.7	-14.2			
Manufacture of other transport equipment	C30	33.1	15.2	16.7	71.7	46.3	22.0			
Manufacture of furniture	C31	10.0	1.7	8.0	7.1	6.4	-8.6			
Other manufacturing	C32	15.7	-6.8	-5.0	-10.5	3.6	-1.5			
Repair and installation of machinery and equipment	C33	-10.4	34.7	11.8	23.2	-0.3	-6.6			
Electricity, gas, steam and air conditioning supply	D	-4.9	-2.6	-4.7	-3.7	-3.9	-3.6			
Electricity, gas, steam and air conditioning supply	D35	-4.9	-2.6	-4.7	-3.7	-3.9	-3.6			

¹ Working day adjusted. ² '...' - Confidential data.





Table 3 Industrial Production Indices 1 (Seasonally adjusted, 2015 = 100)

NACE.BG -	2017	2018												
2008	XII	I	II	III	IV	V	VI	VII	VIII	IX	X	XI	XII	
B_TO_E36	107.7	107.2	106.0	107.8	106.0	108.7	109.6	108.2	108.3	107.4	108.0	108.4	105.9	
В	100.4	101.0	96.3	96.3	95.7	97.1	115.4	95.0	93.1	97.4	96.9	100.2	101.4	
B 05	86.0	81.6	74.8	92.7	73.5	88.2	102.9	81.7	78.9	70.1	89.8	86.0	96.6	
B06		••												
B07	110.0	124.4	122.1	110.0	120.4	104.9	140.3	114.6	105.6	124.3	111.4	121.3	113.3	
B08	89.8	113.5	105.3	92.9	104.2	102.6	102.9	88.7	96.0	105.6	96.1	94.2	85.8	
B09														
C	114.2	114.2	110.5	111.4	109.5	113.1	113.5	113.1	113.9	112.6	113.2	112.9	109.9	
C10	110.7	110.1	103.6	110.0	101.9	105.5	102.8	103.5	102.7	102.1	100.1	100.2	104.0	
C11	97.0	102.6	96.4	98.6	97.1	104.8	103.4	96.5	101.7	103.5	105.5	107.2	97.6	
C12	57.7	57.4	63.7	60.4	61.1	65.5	68.0	57.0	50.9	56.9	72.1	64.7	70.7	
C13	101.1	97.5	95.9	101.1	95.8	93.6	93.8	100.6	101.2	96.0	98.4	98.0	101.8	
C14	95.5	92.2	93.6	95.1	90.3	91.4	91.5	92.5	92.4	89.2	86.0	88.6	82.4	
C15	99.0	90.4	99.2	104.0	98.5	101.1	100.1	96.3	93.4	94.5	96.0	95.9	89.9	
C16	87.5	87.8	79.5	79.4	82.3	82.5	78.5	77.0	75.2	79.7	76.1	75.2	76.4	
C17	96.5	103.2	98.7	101.0	100.1	103.1	104.5	103.1	101.0	101.1	108.2	100.0	99.9	
C18	98.6	105.4	98.0	103.5	105.6	108.1	105.0	102.6	106.8	102.7	106.9	101.7	100.7	
C19														
C20	124.0	113.9	110.7	109.3	110.4	114.0	118.4	114.6	119.1	109.4	125.5	105.9	115.6	
C21	115.2	109.5	104.5	110.1	108.7	110.0	110.4	114.2	113.6	128.6	115.5	122.0	124.5	
C22	127.6	128.5	125.6	125.2	123.8	132.4	130.9	133.5	125.6	130.9	133.4	138.8	141.3	
C23	103.0	116.8	108.1	103.8	106.5	106.8	107.3	105.5	107.1	103.6	111.7	111.3	109.2	
C24	127.9	124.9	117.8	114.2	111.1	113.2	113.4	115.0	116.6	109.8	104.9	111.3	117.8	
C25	123.0	128.7	126.7	133.7	117.0	131.5	125.2	145.1	135.2	110.7	123.7	126.2	94.7	
C26	131.0	138.1	138.7	148.8	138.2	135.4	144.2	146.1	149.7	154.6	149.8	140.5	138.4	
C27	113.2	111.1	106.5	112.7	115.3	118.3	117.6	114.2	127.0	119.9	121.3	124.9	121.0	
C28	125.3	122.8	115.2	115.5	120.2	114.9	116.5	116.0	117.3	121.3	124.7	124.4	120.2	
C29	128.1	132.0	131.7	131.6	136.5	140.6	144.7	138.0	138.5	142.8	145.9	149.6	111.7	
C30	91.5	121.8	130.2	126.7	124.7	120.7	129.9	120.8	111.9	121.3	158.9	158.6	119.8	
C31	112.2	114.4	112.9	113.6	108.7	116.4	111.7	112.0	105.6	108.9	107.4	107.7	103.7	
C32	145.4	145.2	137.5	132.8	149.6	136.8	141.3	133.9	129.3	129.1	114.1	142.1	142.1	
C33	111.1	112.1	107.4	113.6	111.7	125.8	120.4	108.7	126.5	117.4	112.4	107.6	104.7	
D	92.7	93.9	95.4	98.8	92.6	93.0	92.4	92.0	93.1	90.9	89.0	89.7	90.5	
D35	92.7	93.9	95.4	98.8	92.6	93.0	92.4	92.0	93.1	90.9	89.0	89.7	90.5	

¹ '..' - Confidential data.





Table 4

Industrial Production Indices¹ (Working day adjusted, 2015 = 100)

NA CE DO	2015	2016	2017	2018											
NACE.BG - 2008	XII	XII	XII	I	П	III	IV	V	VI	VII	VIII	IX	X	XI	XII
B_TO_E36	104.9	111.0	113.6	102.4	99.5	110.5	101.3		112.5		104.8	106.5		114.4	109.3
_ B	111.5	117.4	109.2	97.9	90.3	92.0	89.5		111.5	93.9	91.5	101.1		108.5	109.2
B05	122.9	113.4	104.2	94.5	74.5	82.2	54.4	72.0	85.5	75.1	75.6		112.5	99.7	116.0
B06															
B07	98.3	120.5	115.8	116.0	112.9	108.3	121.1	104.9	140.3	114.6	105.6	124.3	111.4	121.2	113.3
B08	117.5	85.6	93.2	70.4	78.9	82.8	104.0	107.2	114.7	96.6	104.4	116.3	110.7	106.4	87.3
B09															
C	99.6	107.3	113.5	99.3	99.3	113.5	107.3	113.0	121.0	120.2	110.7	114.0	118.9	120.5	108.5
C10	102.9	104.2	115.6	92.8	89.2	108.1	97.4	103.8	105.7	104.9	105.8	109.8	110.2	107.2	108.9
C11	100.5	109.0	100.7	63.3	67.1	93.4	97.9	113.7	127.6	121.6	128.5	113.2	94.5	97.6	99.1
C12	111.6	94.0	56.3	36.0	50.2	59.9	55.6	67.7	79.4	57.5	46.5	51.0	79.3	66.4	75.3
C13	86.6	81.2	86.6	82.4	93.3	114.1	105.6	106.6	103.1	105.2	80.9	91.7	101.6	100.4	88.4
C14	108.8	95.2	95.7	95.1	91.4	93.7	82.2	83.1	99.0	106.4	89.7	87.2	85.2	89.6	80.9
C15	89.4	84.9	92.9	90.7	97.2	107.5	87.1	86.7	105.0	107.6	83.3	94.4	98.2	100.0	79.0
C16	98.3	80.1	81.5	70.1	69.1	77.7	81.1	82.6	84.8	83.3	75.5	83.8	84.1	81.3	71.5
C17	94.3	97.5	90.0	100.4	95.0	103.8	98.8	105.3	110.4	106.7	100.1	101.3	112.1	101.0	93.7
C18	112.0	109.4	107.6	94.5	89.4	104.8	101.7	105.8	107.0	101.7	100.6	101.1	115.3	114.6	108.9
C19			••							••	••		••		
C20	88.5	99.8	124.2	105.7	103.2	118.9	113.4	113.5	122.6	117.0	115.6	109.1	128.3	107.6	112.6
C21	103.4	97.1	118.9	102.5	102.9	117.4	105.9		116.6		102.2	133.1		130.2	131.0
C22	86.5	95.2	107.6	113.1	113.9	128.3	124.0		140.5		121.2	136.1		144.9	121.2
C23	96.4	87.1	91.9	80.7		100.2	110.6		117.6		114.0	112.1		120.2	98.1
C24	72.0	91.6	115.4	126.5	105.2	120.5	114.4		113.1		110.7	104.7		120.0	113.5
C25	130.6	175.5	146.2	93.1	110.8	135.7	115.4		133.9		134.1	113.3		138.6	108.9
C26	101.8	117.4	138.9	129.7	128.2	160.5	136.8		152.0		131.3	149.5		148.1	143.8
C27	89.6	88.5	102.4	103.0		118.6	112.9		126.2		113.4	122.2		137.9	108.8
C28 C29	90.4	106.6	120.6 116.9		110.0		121.4		125.3		104.5	120.0		134.3	116.1
C30	88.5 109.6	104.7 91.5	89.1	134.8 115.2	133.2	140.9	137.3 133.3		149.4 143.3		117.6 89.4	142.9 106.1		159.2 169.0	100.3 108.8
C31	109.6	104.6	115.0	98.1		113.9	106.3		113.3		103.5	112.2		118.2	105.1
C31	100.5	120.7	129.3	125.1		132.9	145.3		160.2		132.0	137.1		150.7	103.1
C32	103.3	135.6	152.3	79.1		110.9	99.0		122.4		124.5	123.5		124.0	142.3
D D	123.7	122.2	116.3	116.9		10.9	82.8	76.0	79.9	84.7	85.0	79.1	80.9	94.5	142.3 112.1
D35	122.3	122.2	116.3	116.9	104.6		82.8	7 6.0	79.9 79.9	84.7	85.0	79.1 79.1	80.9	9 4. 5	112.1
DSS	144.3	122,2	110.3	110.9	104.0	107.0	02.0	70.0	17.7	04./	65.0	19.1	OU.9	74.3	112.1