



INDUSTRIAL PRODUCTION INDICES IN APRIL 20161

According to the preliminary data the Industrial Production Index², seasonally adjusted³, decreased by 0.1% in April 2016 as compared to March 2016.

In April 2016 working day adjusted⁴ Industrial Production Index rose by 2.5% in comparison with the same month of 2015.

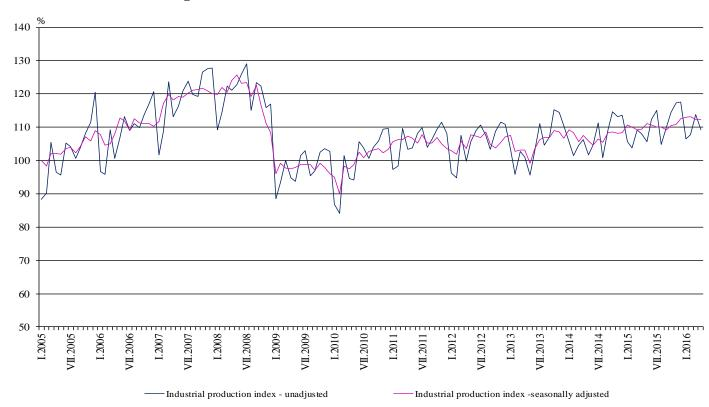


Figure 1. Industrial Production Indices (2010 = 100)

¹ April 2016 data are preliminary.

² Monthly Industrial Production and Industrial turnover indices measure changes in production and turnover values of industrial enterprises. This information can be used to access the current economic development and for short-term forecasts. Indices do not measure the actual production level, it aims to measure the average change in value of production between two points of time Indices are compiled on the base of information collected through representative sampling survey on industrial enterprises. The sample covers enterprises with annual turnover more than 97% of total turnover in industry.

Industrial production indices are calculated at constant base year that is to say they are weighted with the structure of the value added at factor costs in the base year.

³ Seasonal adjustment is a statistical method, which eliminates the seasonal component of time series.

⁴ Working day adjustment is an adjustment for variations caused by calendar effects, different number of calendar and working days in the months, national holydays and outliers (for example the presence of more non-working days in May could contribute to the decline in the production in some activities).



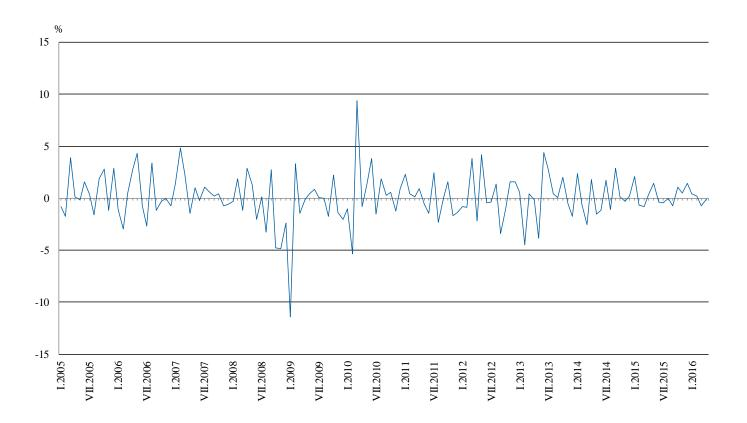


Monthly comparisons

In April 2016 as compared to March 2016, the seasonally adjusted Industrial Production Index decreased in the mining and quarrying industry and in the manufacturing by 0.2%, while in the electricity, gas, steam and air conditioning supply an increase by 0.6% was seen.

The most significant decreases of production in the manufacturing were registered in the manufacture of tobacco products by 18.5%, in the manufacture of electrical equipment by 7.2%, in the manufacture of wood and of products of wood and cork, except furniture; manufacture of articles of straw and plaiting materials by 4.6%, in the printing and reproduction of recorded media by 3.7%. There were increases in the repair and installation of machinery and equipment by 11.2%, in the manufacture of beverages by 7.2%, in the manufacture of chemicals and chemical products by 6.3%, in the manufacture of textiles by 3.6%.

Figure 2. Changes of Industrial Production Indices compared to the previous month (Seasonaly adjusted)





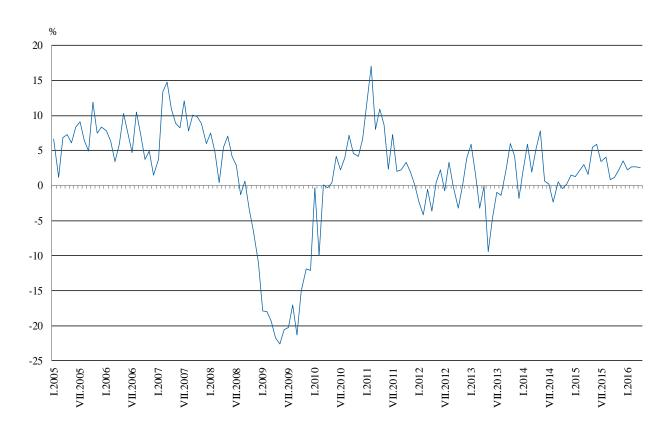


Annual comparisons

On annual basis in April 2016 Industrial Production Index calculated from working day adjusted data increased in the manufacturing by 4.9% and in the mining and quarrying industry by 2.5%, while in the electricity, gas, steam and air conditioning supply a decrease by 6.8% was registered.

In the manufacturing, the more significant increases compared to the same month of the previous year were seen in the manufacture of fabricated metal products, except machinery and equipment by 40.8%, in the manufacture of other transport equipment by 29.3%, in the manufacture of textiles by 15.9%, in the manufacture of paper and paper products by 12.5%. Decreases were registered in the manufacture of tobacco products by 39.0%, in the manufacture of basic metals by 18.0%, in the manufacture of wood and of products of wood and cork, except furniture; manufacture of articles of straw and plaiting materials by 7.5%, in the manufacture of basic pharmaceutical products and pharmaceutical preparations by 4.5%.

Figure 3. Changes of Industrial Production Indices compared to the same month of the previous year (Working day adjusted)



The final data on Industrial Production and Turnover Indices for March 2016 can be found on the NSI website: http://www.nsi.bg/en.





Annex Table 1 Changes of Industrial Production Indices compared to the previous $\mathrm{month}^{1,2}$

(Per cent)

Economic Activities	NACE.BG -	201	15	2016					
Economic Activities	2008	XI	XII	I	П	III	IV		
Industry	B_TO_E36	0.5	1.5	0.4	0.2	-0.7	-0.1		
Mining and quarrying	В	3.1	0.2	1.9	-1.2	-0.2	-0.2		
Mining of coal and lignite	B05	11.0	10.6	-3.7	-10.2	-15.0	10.0		
Extraction of crude petroleum and natural gas	B06								
Mining of metal ores	B07	10.2	-10.5	7.5	-4.6	16.5	-0.3		
Other mining and quarrying	B08	-8.7	19.0	-23.3	22.9	-6.5	-3.7		
Mining support service activities	B09								
Manufacturing	C	0.7	1.4	-0.6	1.3	-1.0	-0.2		
Manufacture of food products	C10	-1.3	-0.7	5.0	-3.1	-1.3	2.2		
Manufacture of beverages	C11	0.8	-2.7	7.2	2.0	-3.7	7.2		
Manufacture of tobacco products	C12	8.8	6.4	3.3	-4.3	-17.0	-18.5		
Manufacture of textiles	C13	-5.1	-1.6	2.4	6.5	-3.7	3.0		
Manufacture of wearing apparel	C14	-5.3	3.3	-0.6	-1.8	1.7	-0.6		
Manufacture of leather and related products	C15	-3.8	4.2	0.1	0.8	1.4	2.0		
Manufacture of wood and of products of wood and cork, except furniture; manufacture of articles of straw and plaiting materials	C16	7.0	0.1	-6.8	7.7	-4.1	-4.0		
Manufacture of paper and paper products	C17	-0.9	-8.8	-4.4	8.2	1.0	0.		
Printing and reproduction of recorded media	C18	14.9	-12.2	11.8	-0.1	-5.6	-3.		
Manufacture of coke and refined petroleum products Manufacture of chemicals and chemical products	C19 C20	 -12.2	 -2.5	 6.3	 8.7	 -10.7	6.		
Manufacture of basic pharmaceutical products and pharmaceutical preparations	C21	1.3	0.7	-0.1	4.8	-3.2	-4.		
Manufacture of rubber and plastic products	C22	-1.8	2.1	5.6	2.5	-0.9	2.		
Manufacture of other non-metallic mineral products	C23	3.3	4.0	-5.3	-1.0	-0.6	-1.		
Manufacture of basic metals	C24	0.2	0.6	-2.7	-2.7	-0.4	0.		
Manufacture of fabricated metal products, except machinery and equipment	C25	9.8	-0.7	18.3	-12.7	1.8	2.		
Manufacture of computer, electronic and optical products	C26	-5.6	-6.2	14.3	-9.8	2.0	2.		
Manufacture of electrical equipment	C27	0.3	-3.1	3.2	5.1	0.3	-7.		
Manufacture of machinery and equipment n.e.c.	C28	-3.0	2.0	2.4	-0.4	0.8	-3.		
Manufacture of motor vehicles, trailers and semi- trailers	C29	-2.1	0.3	0.7	11.6	-0.6	-3.		
Manufacture of other transport equipment	C30	0.3	-5.3	-5.3	12.8	-2.0	2.		
Manufacture of furniture	C31	2.3	-1.6	4.1	-1.2	2.9	3.		
Other manufacturing Repair and installation of machinery and equipment	C32 C33	2.8 4.5	10.5 -15.0	7.7 8.8	-9.8 -13.7	6.9 -2.0	-8.°		
Electricity, gas, steam and air conditioning supply	D	-1.5	2.6	3.3	-3.0	-0.2	0.0		
Electricity, gas, steam and air conditioning supply	D35	-1.5	2.6	3.3	-3.0	-0.2	0.6		

¹ Seasonally adjusted.
² ".." - Confidential data.





Table 2 Changes of Industrial Production Indices compared to the same month of the previous year 1,2

NACE.BG -2015 2016 **Economic Activities** 2008 XII I Ш IVXI II 3.5 2.2 **Industry B TO E36** 2.2 2.7 2.6 2.5 Mining and quarrying В 1.7 -0.9 5.9 2.2 6.9 2.5 B05 Mining of coal and lignite 0.9 11.2 -3.2 -13.5 -24.5 -25.8 Extraction of crude petroleum and natural gas B06 B07 -2.9 -15.411.4 4.7 20.5 23.0 Mining of metal ores Other mining and quarrying B08 -11.9 14.8 -6.1 16.4 5.6 -1.2B09 Mining support service activities \mathbf{C} 5.7 7.2 4.5 6.3 5.2 4.9 Manufacturing Manufacture of food products C10 -3.0 -1.5 -0.1-4.9 2.7 0.6 Manufacture of beverages C11 9.7 0.2 6.0 5.1 5.4 11.5 Manufacture of tobacco products C12 -6.7 -8.1 9.4 -1.4-22.0 -39.0 Manufacture of textiles C13 4.6 -3.2-0.8 18.9 14.7 15.9 Manufacture of wearing apparel C14 4.6 10.1 7.6 6.1 12.0 8.2 -8.5 -5.3 Manufacture of leather and related products C15-21.9 -13.90.0 -3.8 Manufacture of wood and of products of wood and cork, except furniture; manufacture of articles of straw C16 11.0 13.9 -5.3 -5.0 -7.5 -1.8 and plaiting materials 9.4 -3.0 2.7 12.5 C1716.2 8.0 Manufacture of paper and paper products C18 23.9 9.7 18.5 15.5 8.3 7.5 Printing and reproduction of recorded media Manufacture of coke and refined petroleum products C19 -7.9 Manufacture of chemicals and chemical products C20 -8.7 -7.1 11.2 1.4 1.6 Manufacture of basic pharmaceutical products and C21 9.5 0.9 0.6 19.6 1.2 -4.5pharmaceutical preparations Manufacture of rubber and plastic products C22 6.2 12.0 6.8 11.5 14.2 12.4 Manufacture of other non-metallic mineral products C23 14.5 23.6 8.1 11.3 6.0 4.1 Manufacture of basic metals C24 -0.5 -10.7 -16.8 -16.1 -8.8 -18.0 Manufacture of fabricated metal products, except C25 23.9 23.3 44.5 17.7 34.3 40.8 machinery and equipment Manufacture of computer, electronic and optical C26 9.7 4.4 19.6 -6.6 0.2 0.8 products Manufacture of electrical equipment C27 13.5 10.9 5.1 12.2 10.3 0.3 Manufacture of machinery and equipment n.e.c. C28 -13.8 2.2 -6.3 -4.0 2.7 -4.3 Manufacture of motor vehicles, trailers and semi-8.7 2.9 14.5 C293 5 13 8 97 trailers Manufacture of other transport equipment C30 29.6 21.4 -22.820.6 12.1 29.3 Manufacture of furniture C31 4.2 9.4 6.2 1.4 13.7 7.5 43.8 Other manufacturing 27.2 29.8 37.2 C32 31.8 19.9 Repair and installation of machinery and C33 -5.5 5.8 -5.4 -14.0 -23.2 1.0 -7.2 -5.2 -5.6 Electricity, gas, steam and air conditioning supply D -4.0 -4.4 -6.8 Electricity, gas, steam and air conditioning D35 -7.2 -4.0-5.2 -4.4 -5.6-6.8 supply

¹ Working day adjusted.

² ".." - Confidential data.





Table 3 Industrial Production Indices 1 (Seasonally adjusted, 2010 = 100)

NACE.BG -				2016									
2008	IV	V	VI	VII	VIII	IX	X	XI	XII	I	II	Ш	IV
B_TO_E36	109.5	111.0	110.6	110.1	110.1	109.2	110.4	110.9	112.5	113.0	113.2	112.4	112.3
В	98.2	99.1	99.8	99.1	98.6	100.3	97.1	100.1	100.3	102.2	101.0	100.8	100.7
B05	119.7	107.9	106.8	115.5	123.0	124.4	95.1	105.6	116.8	112.6	101.1	86.0	94.6
B06													
B07	84.3	94.7	99.8	88.3	79.8	88.2	88.4	97.4	87.1	93.6	89.3	104.0	103.6
B08	110.4	112.1	119.9	119.1	109.9	111.7	119.1	108.8	129.4	99.2	122.0	114.0	109.7
B09													
\mathbf{C}	111.7	114.8	114.5	114.3	113.8	113.6	116.2	117.0	118.6	117.9	119.4	118.2	118.0
C10	90.9	92.1	89.4	86.1	87.7	88.1	90.8	89.6	89.0	93.5	90.5	89.4	91.4
C11	100.9	101.2	100.3	100.5	101.0	98.3	99.6	100.4	97.7	104.7	106.8	102.8	110.2
C12	103.3	96.4	93.3	89.2	89.2	82.1	92.7	100.9	107.4	110.9	106.2	88.2	71.9
C13	102.8	110.1	108.5	110.5	106.9	108.8	116.4	110.5	108.7	111.3	118.6	114.2	118.4
C14	91.3	93.4	98.2	96.7	92.4	96.6	103.0	97.5	100.7	100.1	98.4	100.0	99.4
C15	81.7	71.6	74.2	80.4	77.8	78.4	73.5	70.7	73.7	73.7	74.4	75.4	77.4
C16	102.0	96.6	97.6	91.8	96.7	96.7	96.6	103.4	103.6	96.5	104.0	99.7	95.1
C17	114.6	122.3	126.0	118.2	119.3	132.5	136.2	135.0	123.1	117.6	127.3	128.6	128.9
C18	108.7	110.7	116.3	112.5	111.9	111.5	115.6	132.7	116.5	130.3	130.2	122.9	118.3
C19													
C20	106.1	102.3	112.9	123.5	124.2	111.9	114.9	100.8	98.3	104.5	113.5	101.3	107.7
C21	151.6	147.7	143.1	147.1	143.0	145.6	148.5	150.5	151.5	151.4	158.6	153.5	147.2
C22	132.6	136.3	132.8	131.2	127.6	131.1	134.9	132.5	135.2	142.9	146.5	145.2	148.1
C23	121.9	129.5	128.8	129.3	127.6	128.4	128.5	132.8	138.2	130.9	129.6	128.8	127.0
C24	103.0	100.4	99.2	97.2	95.3	91.1	92.3	92.5	93.1	90.5	88.0	87.6	87.9
C25	113.0	128.6	120.4	127.8	128.8	129.1	135.4	148.7	147.6	174.7	152.5	155.2	159.0
C26	146.8	148.7	151.8	150.3	148.8	139.1	154.6	145.9	136.8	156.3	141.0	143.9	148.0
C27	140.5	151.3	135.8	146.4	147.4	143.0	147.4	147.8	143.3	147.9	155.5	155.9	144.7
C28	142.2	146.3	145.0	142.4	141.5	139.0	139.8	135.6	138.2	141.5	140.9	142.0	137.3
C29	154.3	149.9	156.8	160.5	145.4	162.7	160.8	157.4	157.8	158.9	177.4	176.3	169.9
C30	83.8	95.4	82.6	85.0	101.1	106.7	104.0	104.3	98.8	93.6	105.6	103.5	106.4
C31	130.9	126.2	121.2	126.1	119.3	133.0	126.1	129.0	126.9	132.1	130.5	134.3	138.9
C32	161.8	168.6	174.3	183.4	180.1	172.6	181.6	186.8	206.5	222.3	200.4	214.3	195.6
C33	83.7	93.8	91.8	93.3	86.3	79.9	93.1	97.3	82.7	90.0	77.6	76.0	84.5
D	109.9	107.2	105.8	104.2	105.7	101.8	101.0	99.5	102.0	105.3	102.1	101.9	102.5
D35	109.9	107.2	105.8	104.2	105.7	101.8	101.0	99.5	102.0	105.3	102.1	101.9	102.5
										,,,,			

¹ ".." - Confidential data.





Table 4

Industrial Production Indices¹ (Working day adjusted, 2010 = 100)

NACE DC	2013	2014				2016									
NACE.BG - 2008	IV	IV	IV	V	VI	VII	2015 VIII	IX	X	XI	XII	I	II	III	IV
B_TO_E36	100.2	105.4	107.1	107.4	111.5	113.7	106.5	109.2	114.6	118.0	116.1	108.2	106.5	112.4	109.9
В	83.3	93.4	92.5	94.0	97.0	98.0	94.9	105.2	101.3	108.2	109.8	103.5	95.6	95.4	94.8
B05	57.3	94.4	104.3	90.3	83.4	106.6	121.9	132.9	117.6	118.0	136.8	128.0	98.7	71.1	77.4
B06													••		
B07	91.9	89.4	84.3	94.7	99.8	88.3	79.8	88.2	88.4	97.4	87.1	93.6	89.3	104.0	103.6
B08	112.6	114.0	109.9	118.0	132.1	135.8	121.4	123.9	142.1	121.2	135.1	59.9	86.7	101.9	108.6
B09															
C	107.7	112.1	112.6	116.0	120.9	122.6	110.9	116.3	123.6	123.8	114.7	103.1	107.8	117.0	118.1
C10	87.6	89.1	87.8	89.4	91.4	87.1	90.0	95.0	100.3	96.5	92.9	78.9	78.9	87.7	88.4
C11	97.2	103.6	102.3	114.2	123.4	124.3	127.6	105.9	86.0	89.1	100.3	66.6	74.4	95.6	114.0
C12	142.7	118.3	104.3	104.7	106.1	107.0	89.0	88.9	90.9	97.3	109.3	85.0	84.2	89.4	63.6
C13	111.6	121.6	112.7	124.1	120.6	117.2	86.0	105.3	119.7	113.8	94.4	95.2	113.9	126.1	130.7
C14	96.6	96.0	85.5	86.4	105.2	110.2	92.6	92.8	103.8	98.2	100.5	104.8	95.5	93.5	92.5
C15	72.1	64.4	70.5	59.3	76.2	98.4	79.9	86.5	76.8	71.5	68.4	74.9	71.9	73.3	67.8
C16	103.9	95.3	100.0	96.4	106.0	101.5	98.6	103.9	107.8	112.5	99.0	75.1	87.4	97.1	92.5
C17	126.1	123.1	116.3	124.3	131.5	123.7	118.6	134.6	137.9	134.6	118.0	109.4	120.0	132.3	130.9
C18	111.8	104.8	105.8	108.5	119.7	111.3	107.2	113.5	123.1	149.2	129.6	112.9	118.7	120.1	113.8
C19															
C20	101.8	113.2	109.9	102.4	117.6	124.8	117.8	112.3	113.8	104.0	96.3	97.0	106.3	110.8	111.6
C21	136.2	148.1	159.3	146.9	148.8	139.7	127.1	145.7	160.1	155.1	155.2	136.5	160.6	160.3	152.2
C22	113.1	128.1	132.4	138.6	144.6	144.9	128.0	139.9	150.4	138.1	115.5	120.8	128.5	144.3	148.8
C23	119.8	124.7	125.6	143.5	140.5	141.1	135.2	140.5	141.7	143.0	123.3	89.7	103.3	126.0	130.8
C24	104.3	107.7	121.8	105.0	92.6	118.6	92.1	76.7	103.4	98.2	70.9	93.9	84.2	82.0	99.9
C25	99.3	115.4	108.4	124.7	125.2	133.6	125.0	132.9	144.1	165.6	165.9	135.8	133.8	152.3	152.6
C26	130.6	125.0	144.5	150.5	159.6	154.1	129.9	139.8	158.6	153.7	150.0	139.7	129.6	148.5	145.7
C27	122.3	130.2	142.3	148.6	141.7	155.5	129.9	144.5	162.7	162.6	130.2	135.7	149.3	163.3	142.7
C28	137.5	151.6	145.1	145.6		149.7		141.7	143.8		129.3		135.4	151.4	138.9
C29	105.8	135.3	159.5	149.2	166.8	162.2	119.6	167.0	174.6	173.3	139.8	153.7	173.5	187.4	175.0
C30	78.5	113.2	87.3	115.6	90.4	88.0	81.4	97.2	101.1	96.9	103.7	72.0	96.2	113.7	112.9
C31	117.2	116.1	126.3	123.6	124.8	129.9	121.3	141.2	139.5	141.6	127.3	112.9	115.5	129.9	135.7
C32	139.7	158.2	157.9	169.3	197.8	188.1	184.0	182.4	210.9	195.7	178.3	188.4	171.2	217.5	189.4
C33	74.7	70.7	74.7	86.3	92.6	92.4	85.3	81.6	99.4	114.3	111.3	64.8	65.4	74.1	75.4
D	86.8	93.7	100.6	88.2	91.1	95.5	96.3	90.0	95.5	108.2		127.5	112.5	110.4	93.8
D35	86.8	93.7	100.6	88.2	91.1	95.5	96.3	90.0	95.5	108.2	128.7	127.5	112.5	110.4	93.8