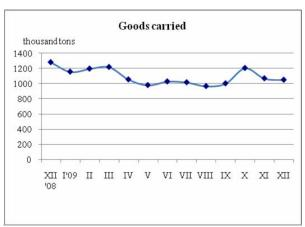


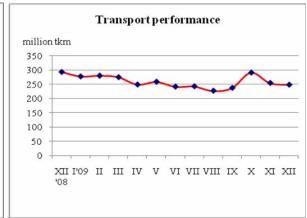
GOODS AND PASSENGERS CARRIED BY THE RAILWAY TRANSPORT IN DECEMBER 2009

Goods carried by the railway transport in December 2009 are 1 048.3 thousand tons or by 1.8% less than the previous month, which is mainly due to the decreased volume of the international carriages. In comparison with December 2008 there is a decrease by 18.0%, as the biggest decrease is in the national carriages – with 205.2 thousand tons.

In December 2009 the transport performance in tonkilometres is 247.6 million tkm or by 2.4% less compared to the previous month. Decrease is registered also in comparison with the same month in 2008 (by 15.3%).

Goods carried and transport performance by the railway transport

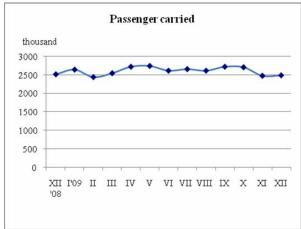


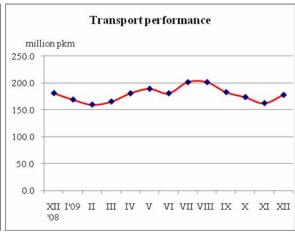


In December 2009 the passengers carried by the railway transport are 2 485.7 thousands or by 0.5% more than in the previous month. The transport performance also increases (by 9.4%) and reaches 177.7 million pkm, which is due to the increased volume of the national carriages.

The passengers transported in December 2009 are by 1.1% less compared to the same month in 2008 and the performance in passengerkilometres - by 1.9%.

Passengers carried and transport performance by the railway transport





GOODS AND PASSENGERS CARRIED BY THE RAILWAY TRANSPORT BY MONTHS

	Freight carriages		Passenger carriages	
	Goods carried - thousand tons	Transport performance – million tkm	Passengers carried - thousand	Transport performance – million pkm
December, 2008	1278.9	292.3	2514.1	181.0
January, 2009	1154.3	276.6	2642.7	169.0
February, 2009	1194.6	279.3	2437.4	159.7
March, 2009	1216.4	274.0	2544.5	165.3
April, 2009	1052.9	248.3	2721.8	180.7
May, 2009	978.3	258.0	2742.5	189.1
June, 2009	1026.5	240.9	2613.3	180.6
July, 2009	1015.2	241.9	2656.3	201.4
August, 2009	965.1	226.2	2613.9	201.5
September, 2009	1001.8	236.6	2721.5	182.9
October, 2009	1203.1	290.1	2706.9	173.7
November, 2009	1067.0	253.6	2473.7	162.4
December, 2009	1048.3	247.6	2485.7	177.7