



## **ACTIVITY OF ACCOMMODATION ESTABLISHMENTS IN DECEMBER 2018**

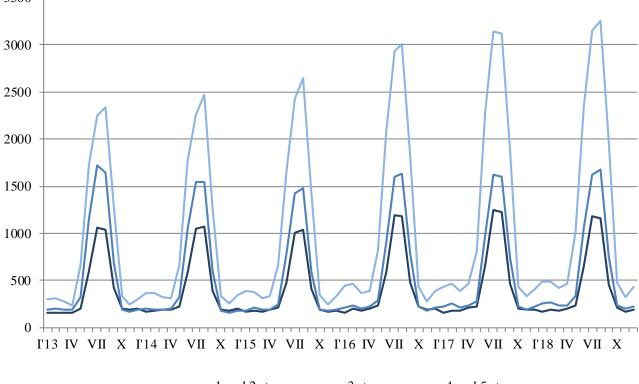
In December 2018, 1 997 accommodation establishments - hotels, motels, camping sites, mountain chalets and other establishments for short-term accommodation with more than 10 bed-places were functioned in the country (Annex, Table 1). The total number of the rooms in them was 59.0 thousand and the bed-places were 119.9 thousand. In comparison with December 2017, the total number of accommodation establishments (functioned during the period) increased by 2.6% and the bed-places in them - by 2.8%.

The total number of the nights spent in all accommodation establishments registered in December 2018 was 844.2 thousand, or by 1.3% more in comparison with the same month of the previous year, as the greatest increase (by 5.2%) was observed in 4 and 5 stars accommodation establishments.

In December 2018, 74.3% of all nights spent by foreign citizens and 40.3% of all nights spent by Bulgarians were realized in 4 and 5 stars hotels. In 3 stars accommodation establishments were spent 18.4% of all nights by foreigners and 30.3% of all nights by Bulgarian residents, while in the rest of accommodation establishments (with 1 and 2 stars) they were 7.3% and 29.4% respectively.

Figure 1. The nights spent in accommodation establishments by categories and months

Thousands 3500 3000



-1 and 2 stars 3 stars 4 and 5 stars





In December 2018, the number of arrivals in all accommodation establishments increased by 1.6% compared to the same month of 2017 and reached 437.3 thousand, as an increase was registered for both foreigners and Bulgarians by 2.2% and by 1.4% respectively. Bulgarians spent the nights in accommodation establishments in December 2018 were 318.1 thousand and spent 1.8 nights on the average. The arrivals of foreigners were 119.2 thousand, and had on average 2.3 nights, as 75.1% of them spent nights in hotels with 4 and 5 stars.

Thousands

280

240

200

160

120

80

40

Total

1 and 2 stars

3 stars

4 and 5 stars

Figure 2. Arrivals in accommodation establishments by categories in December 2018

In December 2018, the total occupancy of the bed-places in accommodation establishments was 23.4%, as decreased by 0.7 percentage points compared to December 2017. The highest was occupancy of the bed-places in 4 and 5 stars accommodation establishments - 31.1%, followed by 3 stars accommodation establishments - 22.2%, and with 1 and 2 stars - 15.5%.

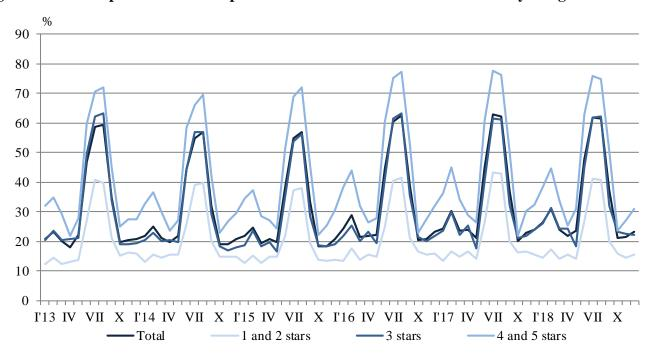
Bulgarian residents

■ Foreign residents



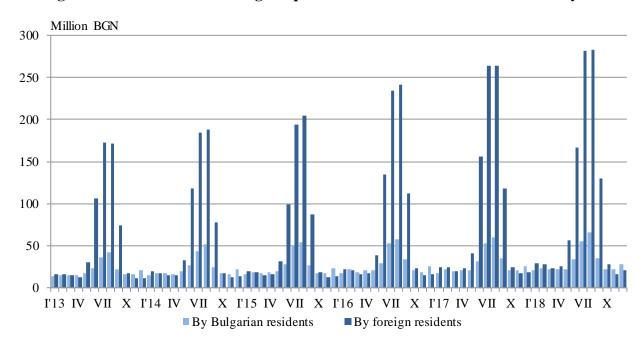


Figure 3. The occupation of the bed-places in accommodation establishments by categories and months



The total revenues from nights spent in December 2018 reached 48.4 million BGN or by 9.3% more compared to December 2017. An increase in revenues from both foreigners by 11.7% and Bulgarians by 7.6% was registered.

Figure 4. The revenues from nights spent in accommodation establishments by months







## **Methodological notes**

Since 2012 the statistical survey on **accommodation establishments** has been carried out monthly in compliance with the Regulation 692/2011 of the European Parliament and of the Council concerning European statistics on tourism and the Regulation 1051/2011 of the Commission implementing Regulation 692/2011 of the European Parliament and of the Council concerning European statistics on tourism, as regards the structure of the quality reports and the transmission of the data.

All categorized hotels, camping sites and other types of accommodation establishments with more than 10 bedplaces in use during the reporting period were included in the observation.

The indicator **other accommodation establishments** include the holiday settlements, hostels, guests houses, bungalows, rest houses, mountain chalets, private rooms and flats and other establishments for short accommodation.

Available Bed Capacity is the maximum number of bed-places on offer for each day of the reference month.

In the **revenues from nights spent** in accommodation establishments are included the sums paid by the guests, without the extra services.





Table 1

www.nsi.bg

Annex

Activity of accommodation establishments in December 2018<sup>1</sup>

**Establishments** Bed-Available Nights spent -Arrivals in **Revenues from** - in numbers bed-nights in numbers places accommodation nights spent in - in establishments -Thousand BGN numbers **Districts** numbers in numbers Of which: Of which: Total **Total** Of which: **Total**  $\mathbf{B}\mathbf{v}$ **Foreigners** By foreigners foreigners **Total** Blagoevgrad Burgas Varna Veliko Tarnovo Vidin Vratsa Gabrovo Dobrich Kardzhali Kyustendil Lovech Montana Pazardzhik Pernik Pleven Plovdiv Razgrad Ruse Silistra Sliven Smolyan Sofia Sofia (stolitsa) Stara Zagora Targovishte Haskovo Shumen Yambol 

<sup>&</sup>lt;sup>1</sup> In use.

<sup>&</sup>quot;.." Confidential data.