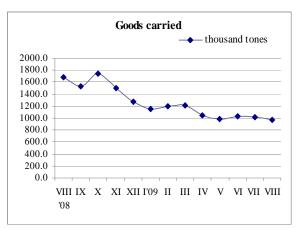


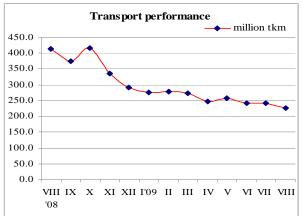
## GOODS AND PASSENGERS CARRIED BY THE RAILWAY TRANSPORT IN AUGUST 2009

Goods carried by the railway transport in August 2009 are 965.1 thousand tons or by 4.9% less in comparison with the previous month, which is due to a decrease in the national carriages. In comparison with the same month of 2008 the goods carried decrease by 42.4%.

In August 2009 the transport performance in ton kilometers decrease by 6.5% in comparison with the previous month, reaching 226.2 million tkm. Compared to the same month of 2008 there is a decrease by 45.4%.

## GOODS CARRIED AND PERFORMANCE BY THE RAILWAY TRANSPORT

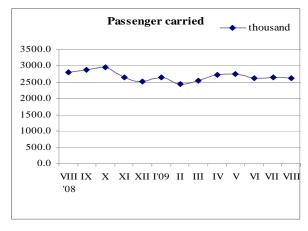


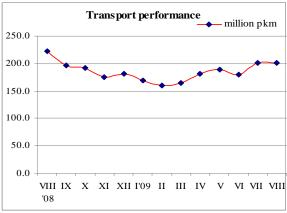


The passengers carried in August 2009 are 2 613.9 thousand or by 1.6% less as compared to the previous month, while the transport performance decreases insignificantly – by 0.1%.

As compared to the same month of 2008, the passengers carried decrease by 7.1% and the performance in passengerkilometers - by 9.7%.

## PASSENGERS CARRIED AND PERFORMANCE BY RAILWAY TRANSPORT





## GOODS AND PASSENGERS CARRIED BY RAILWAY TRANSPORT BY MONTHS

	Freight carriages		Passenger carriages	
	Goods carried- Thousand tones	Transport performance- Million tkm	Passenger carried - Thousand	Transport performance- Million pkm
August, 2008	1675.2	414.4	2812.2	223.0
September, 2008	1537.0	373.7	2891.4	197.0
October, 2008	1736.9	415.1	2961.5	192.0
November, 2008	1494.4	336.1	2663.0	176.0
December, 2008	1278.9	292.3	2514.1	181.0
January, 2009	1154.3	276.6	2642.7	169.0
February, 2009	1194.6	279.3	2437.4	159.7
March, 2009	1216.4	274.0	2544.5	165.3
April, 2009	1052.9	248.3	2721.8	180.7
May, 2009	978.3	258.0	2742.5	189.1
June, 2009	1026.5	240.9	2613.3	180.6
July, 2009	1015.2	241.9	2656.3	201.4
August, 2009	965.1	226.2	2613.9	201.5