

0

V.2022

/II.2022

IX.2022

XI.2022



TRIPS OF BULGARIAN RESIDENTS ABROAD AND ARRIVALS OF VISITORS FROM ABROAD TO BULGARIA IN JANUARY 2025

In January 2025, **the number of trips of Bulgarian residents abroad** was 600.4 thousand (Annex, Table 1), or 11.7% above the registered in January 2024 (Figure 1). An increase in the trips with all the observed purposes was registered.

Thousands

900

800

700

600

500

400

200

100

Figure 1. Trips of Bulgarian residents abroad by months

Most of the trips of Bulgarian residents were made to: Türkiye - 140.8 thousand, Greece - 139.9 thousand, Romania - 56.0 thousand, Serbia - 49.3 thousand, Germany - 30.9 thousand, Republic of North Macedonia - 23.8 thousand, Austria - 22.4 thousand, Spain - 17.5 thousand, Italy - 17.2 thousand, the United Kingdom - 16.6 thousand (Figure 2).

III.2023

V.2023

VII.2023

IX.2023

XI.2023

I.2024

III.2024

V.2024

VII.2024

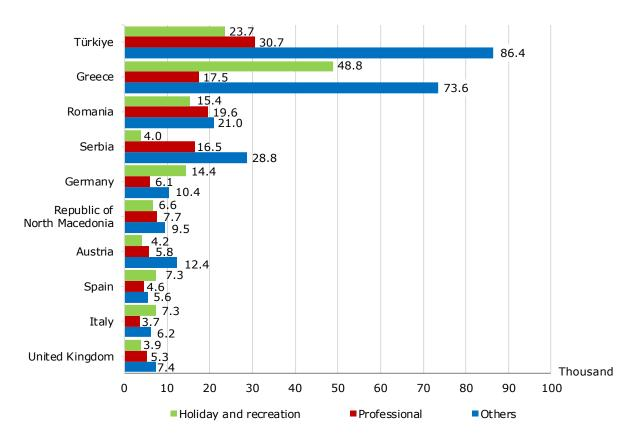
IX.2024

I.2023

1.2025

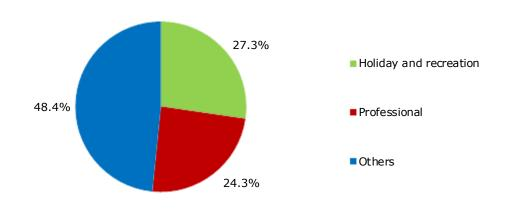
XI.2024

Figure 2. Most visited countries by Bulgarian citizens, by purpose of travel, in January 2025



The trips with other purposes formed the greatest share of the total number of trips of Bulgarian residents abroad - 48.4%, followed by those with holiday and recreation purposes - 27.3%, and with professional purposes - 24.3% (Figure 3).

Figure 3. Structure of the trips of Bulgarian residents abroad by purpose of visit in January 2025



In January 2025, **the number of visits of non-residents to Bulgaria** was 739.0 thousand (Annex, Table 2), or 0.3% less in comparison with the same month of the previous year (Figure 4). A decrease by 5.9% was registered in the trips with other purposes, while those with holiday and recreation purposes and with professional purposes increased by 6.5% and 2.9% respectively. The transit passes through the country were 28.4% (210.1 thousand) of all visits of non-residents to Bulgaria.

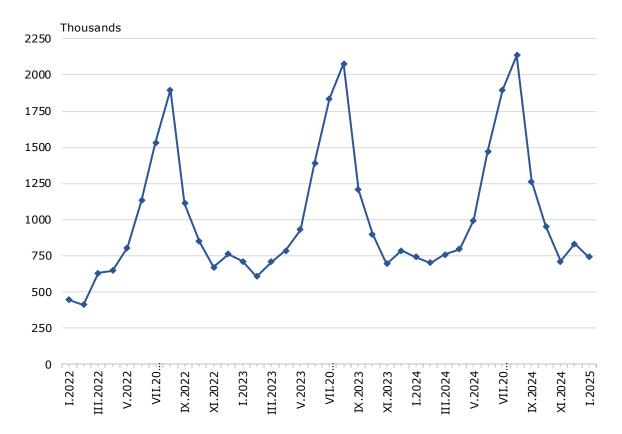


Figure 4. Arrivals of visitors from abroad to Bulgaria by months

The share of visits of EU citizens was 55.9% of the total number of non-residents' visits to Bulgaria and reached 413.5 thousand, the largest being by visitors from Romania - 37.5%, and from Greece - 32.2%.

The visits of non-residents in the group 'Other European countries' were 269.8 thousand, or 36.5% of all visits to Bulgaria. The highest registered number of visits was from Türkiye - 130.0 thousand, or 48.2% in this group.

Most visits to Bulgaria were from: Romania - 154.9 thousand, Greece - 133.3 thousand, Türkiye - 130.0 thousand, Republic of North Macedonia - 49.4 thousand, Serbia - 49.0 thousand, Germany - 28.0 thousand, the United Kingdom - 19.1 thousand, Ukraine - 17.3 thousand, Italy - 16.8 thousand, Austria - 15.2 thousand (Figure 5).

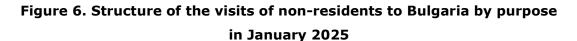
E

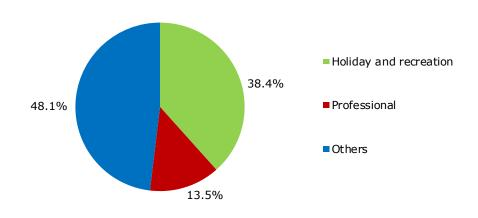
¹ Group 'Other European countries' includes countries in Europe outside the EU.

25.3 33.7 Romania 95.9 35.4 18.3 Greece 79.6 48.8 Türkiye 13.7 67.5 39.3 Republic of North Macedonia 6.4 27.6 Serbia 15.7 12.4 Germany 4.7 10.9 16.2 United Kingdom Ukraine 10.5 Italy Austria Thousand 0 10 20 30 40 50 60 70 80 90 100 110 Others Holiday and recreation Professional

Figure 5. Countries with the highest total number of visits to Bulgaria, by purpose of travel, in January 2025

The predominant share of the visits was with other purposes - 48.1%, followed by trips with holiday and recreation purposes - 38.4%, and with professional purposes - 13.5% (Figure 6).





Methodological notes

The definitions recommended by the World Tourist Organization and the Methodological manual for tourism by Eurostat are applied by the National Statistical Institute.

In accordance with these definitions, **an international tourist** is any person who travels to a country other than his/her permanent residence for less than a year and whose main purpose is not doing any activity for payment in the place visited.

The purposes of visiting a country are the following:

- Excursion and holiday;
- Professional purposes (business trips, participation in conferences, congresses, concluding deals, etc.);
- Other (as a guest, education and visiting cultural and sports events, etc.) purposes.

Statistical data on the trips of Bulgarian residents travelling abroad and visits by non-residents to Bulgaria are obtained on the basis of monthly information received from the Ministry of Interior and a sample survey of the National Statistical Institute among residents and non-residents passing through border checkpoints.

Data on the number of trips of the citizens of the European Union are estimated on the basis of the information obtained from the Ministry of Interior and the airport authorities. Data on the number of citizens from 'third countries' are obtained directly from the Ministry of Interior.

Data on the purposes of the trips are obtained on the basis of NSI's regular monthly sample survey of passing residents and non-residents through the border checkpoints.

Annex

Table 1
Trips of Bulgarian residents abroad by purpose of visit and
by country of destination in January 2025

(Number)

| Country of destination | | Purpose of visit | | |
|-----------------------------|--------|------------------|--------------|--------|
| | Total | Holiday and | Professional | Others |
| | | recreation | | |
| Total | 600421 | 163858 | 145946 | 290617 |
| EU | 351958 | 118502 | 78736 | 154720 |
| Austria | 22438 | 4155 | 5817 | 12466 |
| Belgium | 12683 | 2122 | 4146 | 6415 |
| Croatia | 1584 | 264 | 528 | 792 |
| Cyprus | 380 | 126 | - | 254 |
| Czechia | 9456 | 3796 | 1773 | 3887 |
| Denmark | 2445 | 1075 | 602 | 768 |
| Finland | 942 | 352 | 249 | 341 |
| France | 12164 | 4505 | 3604 | 4055 |
| Germany | 30902 | 14479 | 6051 | 10372 |
| Greece | 139901 | 48803 | 17535 | 73563 |
| Hungary | 3663 | 916 | 2442 | 305 |
| Ireland | 948 | 349 | 362 | 237 |
| Italy | 17226 | 7330 | 3665 | 6231 |
| Malta | 204 | 204 | - | - |
| Netherlands | 7536 | 1884 | 2072 | 3580 |
| Poland | 6449 | 1063 | 3414 | 1972 |
| Portugal | 1666 | 926 | 194 | 546 |
| Romania | 55955 | 15372 | 19595 | 20988 |
| Slovakia | 2458 | 983 | 706 | 769 |
| Slovenia | 2647 | 1260 | 749 | 638 |
| Spain | 17452 | 7346 | 4553 | 5553 |
| Sweden | 1886 | 947 | 328 | 611 |
| Other EU countries | 973 | 245 | 351 | 377 |
| Other European countries | 234658 | 39815 | 61179 | 133664 |
| Norway | 471 | 183 | 149 | 139 |
| Republic of North Macedonia | 23815 | 6595 | 7694 | 9526 |
| Russian Federation | 576 | 291 | - | 285 |
| Serbia | 49323 | 4026 | 16510 | 28787 |
| Switzerland | 2876 | 1070 | 863 | 943 |
| Türkiye | 140834 | 23705 | 30690 | 86439 |
| Ukraine | 114 | - | - | 114 |
| United Kingdom | 16649 | 3945 | 5273 | 7431 |
| Other countries | 735 | 252 | 274 | 209 |
| Canada | 198 | 133 | 65 | - |
| Israel | 93 | 32 | 61 | - |
| USA | 444 | 87 | 148 | 209 |
| Rest of the world | 13070 | 5289 | 5757 | 2024 |
| | | | | |

Table 2
Arrivals of visitors from abroad to Bulgaria by purpose of visit and by country of origin in January 2025

(Number)

| Country of origin | | Purpose of visit | | |
|-----------------------------|--------|------------------|--------------|--------|
| | Total | Holiday and | | 011 |
| | | recreation | Professional | Others |
| Total | 739038 | 283820 | 99702 | 355516 |
| EU | 413454 | 114115 | 68268 | 231071 |
| Austria | 15174 | 2263 | 1464 | 11447 |
| Belgium | 4055 | 2679 | 145 | 1231 |
| Croatia | 2784 | 635 | 286 | 1863 |
| Cyprus | 2144 | 909 | 824 | 411 |
| Czechia | 2100 | 867 | 374 | 859 |
| Denmark | 1155 | 294 | 399 | 462 |
| Finland | 599 | 211 | 125 | 263 |
| France | 6667 | 1988 | 1191 | 3488 |
| Germany | 27966 | 12390 | 4720 | 10856 |
| Greece | 133268 | 35426 | 18245 | 79597 |
| Hungary | 4567 | 1522 | 1015 | 2030 |
| Ireland | 4454 | 3062 | 835 | 557 |
| Italy | 16782 | 5923 | 4689 | 6170 |
| Malta | 768 | 768 | - | - |
| Netherlands | 6011 | 1561 | 1444 | 3006 |
| Poland | 14720 | 3840 | 3680 | 7200 |
| Portugal | 2470 | 1647 | - | 823 |
| Romania | 154904 | 33726 | 25294 | 95884 |
| Slovakia | 1277 | 421 | 198 | 658 |
| Slovenia | 1051 | 607 | 381 | 63 |
| Spain | 6270 | 1763 | 2351 | 2156 |
| Sweden | 2831 | 841 | 291 | 1699 |
| Other EU countries | 1437 | 772 | 317 | 348 |
| Other European countries | 269806 | 138799 | 26517 | 104490 |
| Norway | 590 | 393 | - | 197 |
| Republic of North Macedonia | 49419 | 39272 | 3716 | 6431 |
| Russian Federation | 2810 | 1140 | 367 | 1303 |
| Serbia | 48987 | 27546 | 5743 | 15698 |
| Switzerland | 1601 | 782 | 499 | 320 |
| Türkiye | 129995 | 48837 | 13660 | 67498 |
| Ukraine | 17302 | 4629 | 2171 | 10502 |
| United Kingdom | 19102 | 16200 | 361 | 2541 |
| Other countries | 17750 | 16778 | 279 | 693 |
| Canada | 319 | 217 | 4 | 98 |
| Israel | 15167 | 14914 | 107 | 146 |
| Japan | 196 | 139 | 21 | 36 |
| USA | 2068 | 1508 | 147 | 413 |
| Rest of the world | 38028 | 14128 | 4638 | 19262 |