

# ANTI-SOCIAL ACTS OF MINORS AND JUVENILES IN 2017

# Minors and juveniles registered, new entrants (for the first time) and removed from the Child pedagogic rooms (CPRs) for anti-social acts and crimes commitment

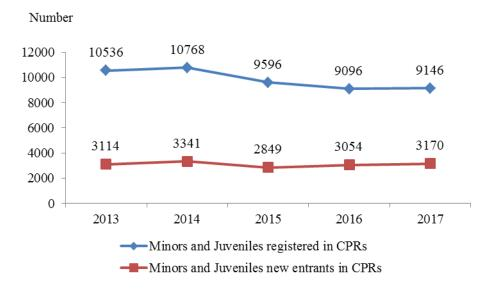
The number of minors and juveniles registered<sup>1</sup> in the Child pedagogic rooms for anti-social acts and crimes commitment in 2017 was 9 146. In comparison with 2016 their number increased with 50 persons or by 0.6%.

The main socio-demographic characteristics of these persons were:

• 78.2% from the minors and juveniles registered in the Child pedagogic rooms were from 14 - 17 age group, while those from age group 8 - 13 were 21.8% from the total number of registered in the Child pedagogic rooms.

- The number of boys was 7 342 (80.3%).
- The number of girls was 1 804 (19.7%).
- 6 863 or 75.0% of minors and juveniles were in education.
- 4 781 (52.3%) minors and juveniles were living in a criminal surrounding.

# Figure 1. Minors and juveniles, registered and new entrants (for the first time) during the year in the Child pedagogic rooms between 2013 and 2017



<sup>&</sup>lt;sup>1</sup> According to Art. 26, para 1, of the Rules for CPRs, minors and juveniles are registered for 2 years period. After that period they are removed if they did not commit anti-social acts or crimes again.



The coefficient of persons registered in the Child pedagogic rooms in 2017 was 1 395 per 100 000 persons of the average annual population aged 8 - 17 years and in comparison with 2016 decreased by 0.6%.

The number of minors and juveniles new entrants<sup>1</sup> (registered for the first time) in the Child pedagogic rooms in 2017 was 3 170 or 34.7% of the total number of persons, registered in the CPRs. 73.9% of them were juveniles. Compared to 2016 their number increased by 3.8%.

In 2017, 2 862 or 31.3% of minors and juveniles were removed from the Child pedagogic rooms as:

- 1 524 of them (53.2%) due to improved behavior;
- 1 256 (43.9%) by the reason of reaching the age of 18;
- 82 persons (2.9%) due to other reasons.

## Anti-social acts

The number of minors and juveniles who passed through the Child pedagogic rooms for committed antisocial acts in 2017 was 6 784. Boys were 4 761 or 70.2% as girls were 2 023 or 29.8%. In comparison with 2016 the number of anti-social acts perpetrators increased by 1 030 persons or by 17.9%.

In the structure of surveyed anti-social acts, the greatest was the share of children passed on to the Child pedagogic rooms for:

- 'running away from home, special institution or from residential type of social service' 1 368 children or 20.2%;
- 'behaviour of violence and aggression' 635 persons (9.4%);
- 'psychoactive substances addiction' 518 or 7.6%;
- 'indecently and/or hooligan behaviour in public place' 465 persons (6.9%);
- 'damage of public and/or private property' 454 persons (6.7%).

Among other publicly important anti-social acts of minors and juveniles were:

- 'harassment' 6.5% (438 persons);
- 'wandering' and 'begging' 174 persons or 2.6%.

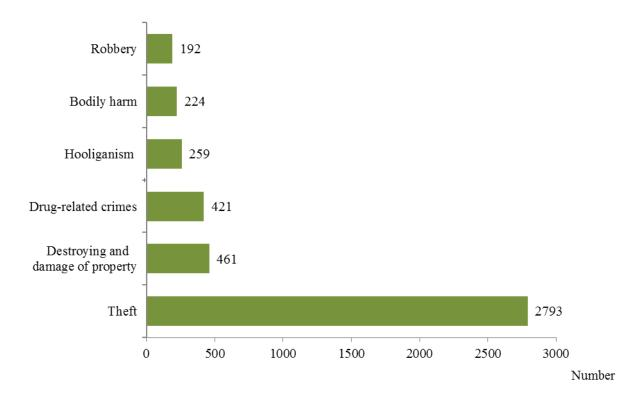
### Minors and juveniles perpetrators of crimes

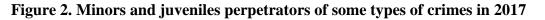
In 2017 the number of minors and juveniles, registered in the Child pedagogic rooms for crimes commitment was 4 971.

Thefts of property was the most common type of crime, committed by minors and juveniles. Children perpetrators of thefts were 2 793 or 56.2% from the total number of persons, registered in the Child pedagogic rooms for crimes commitment. The greatest was share of minors and juveniles perpetrators of thefts from shops or other trade establishments - 31.3% (873 persons), followed by 'home thefts' - 22.3% (624 persons) and burglaries - 11.8% (329 persons).

<sup>&</sup>lt;sup>1</sup> Incl. all minors and juveniles perpetrators of crimes and/or anti-social acts during the reported year.







# Minors and juveniles - victims of crimes

Minors and juveniles victims of crimes in 2017 were 1 463, as 617 or 42.2% of them were girls. The relative share of minors - victims of crimes was 41.4% (605 persons) and juveniles - 58.6% or 858 persons.

The highest was number and relative share of minors and juveniles, victims of thefts of property - 717 persons (49.0%), followed by bodily harms - 240 persons (16.4%), robberies - 113 persons (7.7%), debauchery - 86 (5.9%). The number of rape cases (committed and attempted) in 2017 was 20.

# Activities of the Local Commissions for Combating Anti-social Acts of minors and juveniles

5 537 legal correctional educational proceedings were initiated by the Local Commissions for Combating Anti-social Acts of minors and juveniles in 2017. 3 758 (67.9%) of them were initiated by the prosecutors proposals. The number of concluded proceedings amounted to 5 065 while 3 010 or 59.4% were finalized in a month. 458 (8.3% of proceedings initiated) were ceased due to different reasons. At the end of 2017, 236 proceedings, or 4.3% from initiated, were not finalized.



7 470 correctional measures were inflicted by the Local Commissions in 2017 according to Art. 13, para 1 of the Juvenile Delinquency Law to 5 346 persons aged 8 - 17 years for commitment of 5 977 publicly dangerous  $acts^{1}$ .

The correctional measures imposed to the highest number of persons in 2017 were:

- 'warning' was in 3 374 (45.2%) cases;
- 'placement under the correctional control of a public tutor' in 1 535 (20.6%) cases;
- 'placement under correctional supervision of the parents or the persons substituting for them, under the obligation to take special care' in 876 (11.7%) events;
- 'obligation to participate in consultations, training and programmes' in 643 (8.6%) cases;
- 'warning to get into Educational boarding school with test period of 6 months' was imposed to 252

### persons (3.4%);

• the correctional measures of 'getting into Educational boarding school' - to 53 persons (0.7%).

The main characteristics of minor and juveniles with imposed correctional measures in 2017 were as follows:

- Minors were 1 615 or 30.2%; juveniles were 3 731 or 69.8%;
- Boys were 4 331 or 81.0% and girls 1 015 (19.0%);
- More than a half of minors and juveniles with imposed correctional measures have basic attainment 2 726 persons (51.0%), as 1 843 (34.5%) primary attainment.

In 2017, 6 982 persons were consulted in the existing consultative offices acted at the territory of the country. 1 474 campaigns for prevention were carried out, as 154 453 children were covered in them. With 1 922 minor and juvenile persons, living in an unfavorable criminal or conflict surrounding, additional preventive educational activities were carried out. 6 922 persons aged 8 - 17 years were consulted by the public supervisors in the country.

<sup>&</sup>lt;sup>1</sup> Incl. anti-social acts, crimes and administrative violations.



## Methodological notes

Statistical data on anti-social acts of minors and juveniles are elaborated on the basis of annual information received from the Local commissions for prevention of juvenile delinquency.

Objects of the survey are the Local commissions for prevention of minors and juvenile anti-social acts.

Units of the survey are the minor and juvenile persons - perpetrators of anti-social acts and crimes.

Anti-social act is an act which is publicly dangerous and against the law, or contradicts the morality, and the good manners. Correctional measures are imposed upon the offenders of such acts according to the Juvenile Delinquency Law.

**Child pedagogic rooms** are special institutions for the prevention of crimes and anti-social acts, committed by minor and juvenile persons.

In the number of minors and juveniles registered as new entrants in the Child pedagogic rooms during the year are included all minors and juveniles perpetrators of crimes and/or anti-social acts <u>during</u> the reported year; convicted for general crimes; realized from the correctional facilities, Correctional boarding schools and the Social-pedagogic boarding schools.

In the number of minors and juveniles registered in the Child pedagogic rooms are included all minors and juveniles perpetrators of crimes and/or anti-social acts; convicted for general crimes; realized from the correctional facilities, Correctional boarding schools and the Social-pedagogic boarding schools. Minors and juveniles are registered for 2 years period after that period they are removed if they did not commit again anti-social acts or crimes.

In the number of minors and juveniles passed on to Child pedagogic rooms are included minor and juvenile persons who have committed acts of little importance, for which single police intervention was sufficient and no reason for their registration in the CPRs.

The applied methodology and data from surveys on Activities of Local Commissions for Combating Antisocial Acts of minors and juveniles are published on the NSI's website - <u>www.nsi.bg</u>.



### Annex

Table 1

# Minor and juvenile persons registered and new entrants in Child pedagogic rooms by sex and age

•	-				
				(Iı	n numbers)
	2013	2014	2015	2016	2017
Minors and Juveniles registered in Child					
pedagogic rooms during the year - total	10536	10768	9596	9096	9146
Minors (8 - 13)	2319	2648	2128	1973	1993
Boys	1850	2102	1665	1520	1556
Girls	469	546	463	453	437
Juveniles (14 - 17)	8217	8120	7468	7123	7153
Boys	6442	6417	5886	5645	5786
Girls	1775	1703	1582	1478	1367
Minors and Juveniles new entrants in Child					
pedagogic rooms during the year - total	3114	3341	2849	3054	3170
Minors (8 - 13)	852	944	867	817	820
Boys	690	749	681	641	648
Girls	162	195	186	176	178
Juveniles (14 - 17)	2262	2397	1982	2237	2344
Boys	1774	1883	1569	1769	1919
Girls	488	514	413	468	425



### Table 2

1

### Minors and Juveniles removed from Child pedagogic rooms' registration

				(In numbers)		
	20	)16	2017			
	Total	Of which: due to redress	Total	Of which: due to redress		
Total for country	2731	1441	2862	1524		
Boys	2138	1092	2289	1180		
Girls	593	349	573	344		
<b>Minors (8 - 13)</b>	224	193	173	158		
Boys	166	145	127	116		
Girls	58	48	46	42		
Juveniles (14 - 17)	2507	1248	2689	1366		
Boys	1972	947	2162	1064		
Girls	535	301	527	302		



#### Table 3

# Minors and Juveniles passed on to Child pedagogic rooms for committed anti-social acts and perpetrators of crimes by sex and age

		•	0		
					(In numbers)
	2013	2014	2015	2016	2017
Minors and Juveniles passed on to Child pedagogic rooms for committed anti-social acts - total	6439	5372	6145	5754	6784
Minors (8 - 13)	1780	1456	1793	1470	1521
Boys	1203	1003	1274	1030	1114
Girls	577	453	519	440	407
Juveniles (14 - 17)	4659	3916	4352	4284	5263
Boys	3037	2503	2918	2826	3647
Girls	1622	1413	1434	1458	1616
Minors and Juveniles perpetrators of crimes - total	6007	5402	5362	4980	4971
Minors (8 - 13)	1457	1434	1322	1168	1063
Boys	1216	1162	1077	955	843
Girls	241	272	245	213	220
Juveniles (14 - 17)	4550	3968	4040	3812	3908
Boys	3806	3324	3476	3199	3258
Girls	744	644	564	613	650



### Table 4

# Minors and Juveniles passed on to Child pedagogig rooms for committed anti-social acts and children perpetrators of crimes

		n numbers)			
	2013	2014	2015	2016	2017
Minors and Juveniles passed on to Child pedagogic rooms for committed anti-social acts - total	6439	5372	6145	5754	6784
of which:					
Run away from home Behaviour of violence and aggression	1744	1550	1512	1554 497	1368 635
Harassment				279	438
of which: school harassment				193	438 252
Indecently and/or hooligan behaviour in public place				302	465
Damage of public and/or private property				397	454
Wandering and begging	602	354	380	226	174
Psychoactive substances addiction	517	532	572	480	518
Prostitution	62	59	52	53	28
Minors and Juveniles perpetrators					
of crimes - total	6007	5402	5362	4980	4971
of which:	3	5	6	1	
Intentional homicide	226	201	237	209	3
Bodily harm	226				224
Rape		9	10	15	8
Debauchery	56	60	47	56	56
Theft	3621	3210	3089	3019	2793
of which:					
Burglary	552	405	350	385	329
Pickpocketing	207	211	207	179	177
Robbery	223	204	157	163	192
Theft of motor vehicles	75	90	90	94	76
Hooliganism	337	339	326	254	259
Drug-related crimes	342	356	406	407	421

'.' - data not available.



#### Table 5

								(In numbers)
	2016				2017			
	Total	Of which: girls	Minors 8 - 13		Total	Of which: girls	Minors 8 - 13	Juveniles 14 - 17
Total	1754	674	653	1101	1463	617	605	858
Homicide (committed)	2	2	1	1	-	-	-	-
Homicide (attempted)	-	-	-	-	-	-	-	-
Bodily harm	267	68	70	197	240	56	88	152
Debauchery	96	54	59	37	86	69	59	27
Rape (committed)	13	13	6	7	12	12	4	8
Rape (attempted)	8	8	2	6	8	8	4	4
Kidnapping	9	2	4	5	4	3	-	4
incl. for depravity	4	1	1	3	2	2	-	2
Theft	849	295	318	531	717	288	290	427
Robbery	115	35	41	74	113	25	42	71
Fraud	18	5	11	7	29	9	13	16
Extortion	13	3	2	11	8	2	4	4
Forcing to engage in begging Forcing to engage in	8	3	8	-	5	3	4	1
prostitution or in homosexualism	5	3	-	5	4	3	2	2
Traffic of children	2	-	2	-	1	1	-	1
Child pornography	1	1	-	1	1	1	-	1
Other	348	182	129	219	235	137	95	140

# Minor and juvenile persons, victims of crimes by sex and age

'-' - no cases.