



ACTIVITY OF ACCOMMODATION ESTABLISHMENTS IN NOVEMBER 2012

Since 2012 the survey on accommodation establishments has been carried out monthly in compliance with the Regulation 692/2011 of the European Parliament and of the Council concerning European statistics on tourism and in accordance with the regulation 1051/2011 of the Commission implementing Regulation 692/2011 of the European Parliament and of the Council concerning European statistics on tourism, as regards the structure of the quality reports and the transmission of the data.

In November 2012, 1 653 accommodation establishments - hotels, motels, camping sites, mountain chalets and other establishments for short-term accommodation with more than 10 bed places were functioned in the country (Annex, Table 1). The total number of the rooms in them was 48.4 thousands and the bed-places were 95.7 thousands. In comparison with the previous month the total number of accommodation establishments decreased by 6.9% and the bed-places in them - by 28.4%.

The total number of the nights spent in all accommodation establishments amounted to 502.7 thousands as 360.7 thousands of them were spent by Bulgarian residents and 142.0 thousands - by foreigners. In 4 and 5 stars hotels the foreign citizens realized 66.1% from all nights spent by them, while by Bulgarians they were 29.0%. In 3 stars accommodation establishments were spent 33.3% by nights of Bulgarian residents and 23.9% - of foreigners while in the rest of accommodation with 1 and 2 stars these share were 37.8 and 10.0% respectively.

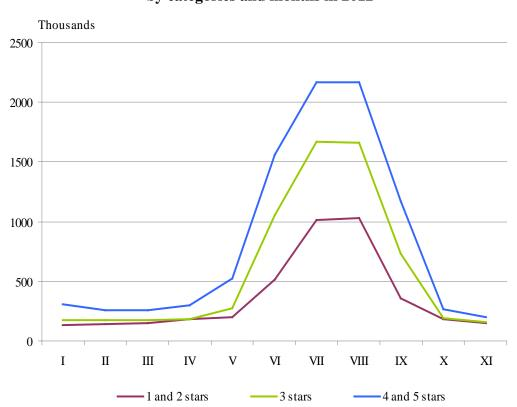


Figure 1. The nights spent in accommodation establishments by categories and months in 2012





Compared to October 2012 the arrivals in all accommodation establishments in November decreased by 15.0% and reached 269.0 thousands. The relative share of Bulgarian guests were 75.2% of all arrivals as the majority part (69.1%) of them spent the nights in hotels 1 and 2 or 3 stars and spent 1.8 nights on the average. The arrivals of foreigners were 66.7 thousands as 67.5% of them spent nights in hotels with 4 and 5 stars. On the average 2.1 nights were spent by foreigners.

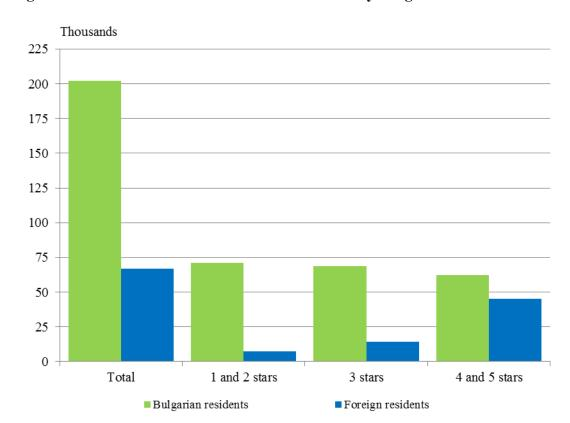


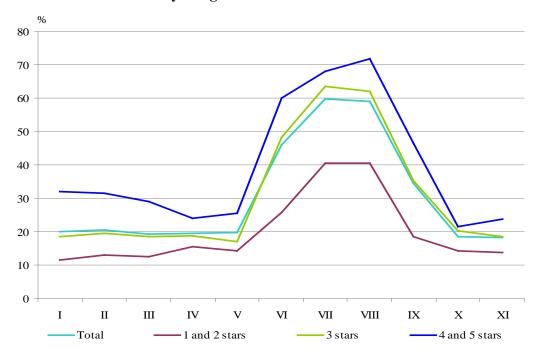
Figure 2. Arrivals in accommodation establishments by categories in November 2012

In November 2012, the total occupancy of the bed-places in accommodation establishments was 18.2% as the highest it was in 4 and 5 stars accommodation establishments - 23.6%, followed by these with 3 stars - 18.6% and with 1 and 2 stars - 13.7%. In comparison with the previous month an increase was registered only in the accommodation establishments with 4 and 5 stars - by 2.2 percentage points.



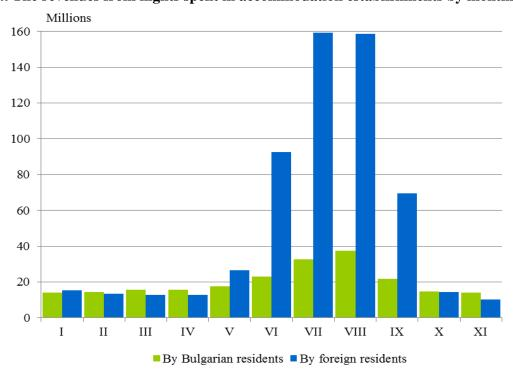


Figure 3. The occupation of the bed-places in accommodation establishments by categories and months in 2012



The total revenues from nights spent in November reached 24.3 Million BGN or by 17.0% less compared to October 2012. A decrease was registered both in the revenues from the foreigners - by 29.7% and from Bulgarians - by 4.6%.

Figure 4. The revenues from nights spent in accommodation establishments by months in 2012







Methodological notes

In the statistical survey of **accommodation establishments** were included all categorized hotels, camping sites and other type of accommodation establishments with more than 10 bed-places in use during the reporting period.

The indicator **other accommodation establishments** contained the holiday settlements, hostels, guests houses, bungalows, rest houses, mountain chalets, private rooms and flats and other establishments for short accommodation.

The data for the item 'Available Bed Capacity' is obtained through accumulation of the number of bedplaces for each of the days of the reference period, when they were put into utilization, irrespective if they are occupied or not.

In the **revenues from nights spent** in accommodation establishments are included the sums paid by the guests, without the extra services.





Annex

 ${\bf Table~1}$ Activity of accommodation establishments in November ${\bf 2012}^1$

Districts		Accommodation establishments -	Bed- places -	Available bed-	Night spent -number		Arrivals in accommodation establishments -		Revenues from nights spent - thousands BGN	
Total	Districts	number	number	nights ² -						
Total 1653 95698 2761460 502653 141950 269034 66747 24340 10219 Blagoevgrad 145 9314 251224 46672 10992 24129 5752 1583 411 Burgas 75 5640 130135 25525 6109 11038 1996 1169 414 Vama 113 11200 329330 45091 22950 17312 4445 2250 137 Veliko Tarnovo 97 4823 144690 19634 2976 13670 1946 826 144 Vidin 33 906 27180 3807 618 2581 202 164 22 Vratsa 25 965 28830 5347 711 2400 231 152 30 Gabrovo 50 2619 75533 11666 913 6826 412 418 42 Vartsa 25 965 28830	Districts			number	Total	of which:			Total	Of which:
Total 1653 95698 2761460 502653 141950 269034 66747 24340 10219 Blagoevgrad 145 9314 251224 46672 10992 24129 5752 1583 41 Burgas 75 5640 130135 25525 6109 11038 1996 1169 41- Varna 113 11200 329330 45091 22950 17312 4445 2250 137- Veliko Tarnovo 97 4823 144690 19634 2976 13670 1946 826 148 Vidin 33 906 27180 3807 618 2581 202 164 22 Vratsa 25 965 28830 5347 711 2400 231 152 30 Gabrovo 50 2619 75533 11666 913 6826 412 418 44 Dobrich 29 1673 47796								foreigners		by
Blagoevgrad 145 9314 251224 46672 10992 24129 5752 1583 411 Burgas 75 5640 130135 25525 6109 11038 1996 1169 414 Varna 113 11200 329330 45091 22950 17312 4445 2250 1374 Veliko Tarnovo 97 4823 144690 19634 2976 13670 1946 826 148 Vidin 33 906 27180 3807 618 2581 202 164 22 Vratsa 25 965 28830 5347 711 2400 231 152 30 Gabrovo 50 2619 75533 11666 913 6826 412 418 42 Dobrich 29 1673 47796 4532 1055 2263 475 185 55 Kardzhali 46 2483 74490 9386<						foreigners				foreigners
Blagoevgrad 145 9314 251224 46672 10992 24129 5752 1583 411 Burgas 75 5640 130135 25525 6109 11038 1996 1169 414 Varna 113 11200 329330 45091 22950 17312 4445 2250 1374 Veliko Tarnovo 97 4823 144690 19634 2976 13670 1946 826 148 Vidin 33 906 27180 3807 618 2581 202 164 22 Vratsa 25 965 28830 5347 711 2400 231 152 30 Gabrovo 50 2619 75533 11666 913 6826 412 418 42 Dobrich 29 1673 47796 4532 1055 2263 475 185 55 Kardzhali 46 2483 74490 9386<										
Burgas 75 5640 130135 25525 6109 11038 1996 1169 414 Varna 113 11200 329330 45091 22950 17312 4445 2250 1374 Veliko Tarnovo 97 4823 144690 19634 2976 13670 1946 826 144 Vidin 33 906 27180 3807 618 2581 202 164 22 Vratsa 25 965 28830 5347 711 2400 231 152 30 Gabrovo 50 2619 75533 11666 913 6826 412 418 43 Dobrich 29 1673 47796 4532 1055 2263 475 185 5 Kardzhali 24 786 23580 3897 667 2339 403 151 30 Kyustendil 46 2483 74490 9386										
Varna 113 11200 329330 45091 22950 17312 4445 2250 1374 Veliko Tarnovo 97 4823 144690 19634 2976 13670 1946 826 144 Vidin 33 906 27180 3807 618 2581 202 164 22 Vratsa 25 965 28830 5347 711 2400 231 152 30 Gabrovo 50 2619 75533 11666 913 6826 412 418 44 Dobrich 29 1673 47796 4532 1055 2263 475 185 55 Kardzhali 24 786 23580 3897 667 2339 403 151 30 Kyustendil 46 2483 74490 9386 981 4958 678 265 55 Lovech 71 3470 104060 14665 <td< td=""><td>0 0</td><td></td><td></td><td></td><td></td><td></td><td></td><td></td><td></td><td>411</td></td<>	0 0									411
Veliko Tarnovo 97 4823 144690 19634 2976 13670 1946 826 144 Vidin 33 906 27180 3807 618 2581 202 164 28 Vratsa 25 965 28830 5347 711 2400 231 152 30 Gabrovo 50 2619 75533 11666 913 6826 412 418 42 Dobrich 29 1673 47796 4532 1055 2263 475 185 55 Kardzhali 24 786 23580 3897 667 2339 403 151 33 Kyustendil 46 2483 74490 9386 981 4958 678 265 55 Lovech 71 3470 104060 14665 743 8666 477 533 29 Montana 24 1210 36300 4962 348	-									414
Vidin 33 906 27180 3807 618 2581 202 164 22 Vratsa 25 965 28830 5347 711 2400 231 152 30 Gabrovo 50 2619 75533 11666 913 6826 412 418 42 Dobrich 29 1673 47796 4532 1055 2263 475 185 55 Kardzhali 24 786 23580 3897 667 2339 403 151 30 Kyustendil 46 2483 74490 9386 981 4958 678 265 55 Lovech 71 3470 104060 14665 743 8666 477 533 22 Montana 24 1210 36300 4962 348 2951 219 180 20 Permik 10 384 11520 1180 65										1374
Vratsa 25 965 28830 5347 711 2400 231 152 36 Gabrovo 50 2619 75533 11666 913 6826 412 418 42 Dobrich 29 1673 47796 4532 1055 2263 475 185 55 Kardzhali 24 786 23580 3897 667 2339 403 151 33 Kyustendil 46 2483 74490 9386 981 4958 678 265 55 Lovech 71 3470 104060 14665 743 8666 477 533 29 Lovech 71 3470 104060 14665 743 8666 477 533 29 Montana 24 1210 36300 4962 348 2951 219 180 20 Permik 10 384 11520 1180 <t< td=""><td></td><td></td><td></td><td></td><td></td><td></td><td></td><td></td><td></td><td>148</td></t<>										148
Gabrovo 50 2619 75533 11666 913 6826 412 418 42 Dobrich 29 1673 47796 4532 1055 2263 475 185 55 Kardzhali 24 786 23580 3897 667 2339 403 151 36 Kyustendil 46 2483 74490 9386 981 4958 678 265 55 Lovech 71 3470 104060 14665 743 8666 477 533 29 Montana 24 1210 36300 4962 348 2951 219 180 20 Pazardzhik 53 3940 113899 28762 1900 14243 735 1302 100 Permik 10 384 11520 1180 653 39 Pleven 14 1090 32700 7375 873										28
Dobrich 29 1673 47796 4532 1055 2263 475 185 55 Kardzhali 24 786 23580 3897 667 2339 403 151 30 Kyustendil 46 2483 74490 9386 981 4958 678 265 52 Lovech 71 3470 104060 14665 743 8666 477 533 29 Montana 24 1210 36300 4962 348 2951 219 180 20 Pazardzhik 53 3940 113899 28762 1900 14243 735 1302 100 Pernik 10 384 11520 1180 653 39 Pleven 14 1090 32700 7375 873 4403 368 227 58 Plovdiv 136 8156 243299 54607 8858										30
Kardzhali 24 786 23580 3897 667 2339 403 151 30 Kyustendil 46 2483 74490 9386 981 4958 678 265 52 Lovech 71 3470 104060 14665 743 8666 477 533 29 Montana 24 1210 36300 4962 348 2951 219 180 20 Pazardzhik 53 3940 113899 28762 1900 14243 735 1302 100 Pernik 10 384 11520 1180 653 39 Pleven 14 1090 32700 7375 873 4403 368 227 58 Plovdiv 136 8156 243299 54607 8858 28431 4385 2549 574 Razgrad 15 573 17190 2811 579 <td></td> <td></td> <td></td> <td></td> <td></td> <td></td> <td></td> <td></td> <td></td> <td>43</td>										43
Kyustendil 46 2483 74490 9386 981 4958 678 265 52 Lovech 71 3470 104060 14665 743 8666 477 533 29 Montana 24 1210 36300 4962 348 2951 219 180 20 Pazardzhik 53 3940 113899 28762 1900 14243 735 1302 100 Pernik 10 384 11520 1180 653 39 Pleven 14 1090 32700 7375 873 4403 368 227 58 Plovdiv 136 8156 243299 54607 8858 28431 4385 2549 574 Razgrad 15 573 17190 2811 579 1809 271 111 22 Ruse 44 1682 49560 12007 2849										51
Lovech 71 3470 104060 14665 743 8666 477 533 29 Montana 24 1210 36300 4962 348 2951 219 180 20 Pazardzhik 53 3940 113899 28762 1900 14243 735 1302 100 Pernik 10 384 11520 1180 653 39 Pleven 14 1090 32700 7375 873 4403 368 227 58 Plovdiv 136 8156 243299 54607 8858 28431 4385 2549 574 Razgrad 15 573 17190 2811 579 1809 271 111 27 Ruse 44 1682 49560 12007 2849 7728 1459 552 177 Silistra 20 629 18870 2940 288										30
Montana 24 1210 36300 4962 348 2951 219 180 20 Pazardzhik 53 3940 113899 28762 1900 14243 735 1302 100 Pernik 10 384 11520 1180 653 39 Pleven 14 1090 32700 7375 873 4403 368 227 58 Plovdiv 136 8156 243299 54607 8858 28431 4385 2549 574 Razgrad 15 573 17190 2811 579 1809 271 111 27 Ruse 44 1682 49560 12007 2849 7728 1459 552 177 Silistra 20 629 18870 2940 288 2061 190 127 13 Silven 74 2393 71790 6091 1127	Kyustendil	46					4958	678		52
Pazardzhik 53 3940 113899 28762 1900 14243 735 1302 100 Pernik 10 384 11520 1180 653 39 Pleven 14 1090 32700 7375 873 4403 368 227 58 Plovdiv 136 8156 243299 54607 8858 28431 4385 2549 574 Razgrad 15 573 17190 2811 579 1809 271 111 27 Ruse 44 1682 49560 12007 2849 7728 1459 552 177 Silistra 20 629 18870 2940 288 2061 190 127 13 Sliven 74 2393 71790 6091 1127 3346 520 242 60 Smolyan 235 8497 239248 19919 928	Lovech									29
Pernik 10 384 11520 1180 653 39 Pleven 14 1090 32700 7375 873 4403 368 227 58 Plovdiv 136 8156 243299 54607 8858 28431 4385 2549 574 Razgrad 15 573 17190 2811 579 1809 271 111 27 Ruse 44 1682 49560 12007 2849 7728 1459 552 177 Silistra 20 629 18870 2940 288 2061 190 127 13 Sliven 74 2393 71790 6091 1127 3346 520 242 66 Smolyan 235 8497 239248 19919 928 10571 427 515 36 Sofia 53 5200 154585 18483	Montana									20
Pleven 14 1090 32700 7375 873 4403 368 227 58 Plovdiv 136 8156 243299 54607 8858 28431 4385 2549 574 Razgrad 15 573 17190 2811 579 1809 271 111 27 Ruse 44 1682 49560 12007 2849 7728 1459 552 177 Silistra 20 629 18870 2940 288 2061 190 127 13 Sliven 74 2393 71790 6091 1127 3346 520 242 66 Smolyan 235 8497 239248 19919 928 10571 427 515 36 Sofia 53 5200 154585 18483 10472 424 Sofia Cap. 123 11230 332760 114604 68	Pazardzhik					1900		735		106
Plovdiv 136 8156 243299 54607 8858 28431 4385 2549 574 Razgrad 15 573 17190 2811 579 1809 271 111 27 Ruse 44 1682 49560 12007 2849 7728 1459 552 177 Silistra 20 629 18870 2940 288 2061 190 127 13 Sliven 74 2393 71790 6091 1127 3346 520 242 60 Smolyan 235 8497 239248 19919 928 10571 427 515 36 Sofia 53 5200 154585 18483 10472 424 Sofia Cap. 123 11230 332760 114604 68312 67196 37802 8919 6219 Stara Zagora 33 2888 85769 18429	Pernik	10	384	11520	1180		653		39	
Razgrad 15 573 17190 2811 579 1809 271 111 27 Ruse 44 1682 49560 12007 2849 7728 1459 552 177 Silistra 20 629 18870 2940 288 2061 190 127 13 Sliven 74 2393 71790 6091 1127 3346 520 242 60 Smolyan 235 8497 239248 19919 928 10571 427 515 36 Sofia 53 5200 154585 18483 10472 424 Sofia Cap. 123 11230 332760 114604 68312 67196 37802 8919 6219 Stara Zagora 33 2888 85769 18429 2487 7574 916 797 136	Pleven	14	1090	32700	7375	873	4403	368	227	58
Ruse 44 1682 49560 12007 2849 7728 1459 552 177 Silistra 20 629 18870 2940 288 2061 190 127 13 Sliven 74 2393 71790 6091 1127 3346 520 242 60 Smolyan 235 8497 239248 19919 928 10571 427 515 36 Sofia 53 5200 154585 18483 10472 424 Sofia Cap. 123 11230 332760 114604 68312 67196 37802 8919 6219 Stara Zagora 33 2888 85769 18429 2487 7574 916 797 136	Plovdiv	136	8156	243299	54607	8858	28431	4385	2549	574
Silistra 20 629 18870 2940 288 2061 190 127 13 Sliven 74 2393 71790 6091 1127 3346 520 242 60 Smolyan 235 8497 239248 19919 928 10571 427 515 36 Sofia 53 5200 154585 18483 10472 424 Sofia Cap. 123 11230 332760 114604 68312 67196 37802 8919 6219 Stara Zagora 33 2888 85769 18429 2487 7574 916 797 136	Razgrad	15	573	17190	2811	579	1809	271	111	27
Sliven 74 2393 71790 6091 1127 3346 520 242 66 Smolyan 235 8497 239248 19919 928 10571 427 515 36 Sofia 53 5200 154585 18483 10472 424 Sofia Cap. 123 11230 332760 114604 68312 67196 37802 8919 6219 Stara Zagora 33 2888 85769 18429 2487 7574 916 797 136	Ruse	44	1682	49560	12007	2849	7728	1459	552	177
Smolyan 235 8497 239248 19919 928 10571 427 515 36 Sofia 53 5200 154585 18483 10472 424 Sofia Cap. 123 11230 332760 114604 68312 67196 37802 8919 6219 Stara Zagora 33 2888 85769 18429 2487 7574 916 797 136	Silistra	20	629	18870	2940	288	2061	190	127	13
Sofia 53 5200 154585 18483 10472 424 Sofia Cap. 123 11230 332760 114604 68312 67196 37802 8919 6219 Stara Zagora 33 2888 85769 18429 2487 7574 916 797 136	Sliven	74	2393	71790	6091	1127	3346	520	242	66
Sofia Cap. 123 11230 332760 114604 68312 67196 37802 8919 6219 Stara Zagora 33 2888 85769 18429 2487 7574 916 797 136	Smolyan	235	8497	239248	19919	928	10571	427	515	36
Stara Zagora 33 2888 85769 18429 2487 7574 916 797 136	Sofia	53	5200	154585	18483		10472		424	
	Sofia Cap.	123	11230	332760	114604	68312	67196	37802	8919	6219
Targovishte 21 871 25738 3585 445 1926 195 147 29	Stara Zagora	33	2888	85769	18429	2487	7574	916	797	136
$\frac{10150710100}{21}$ $\frac{21}{21}$ $\frac{0}{11}$ $\frac{1}{2}$ $\frac{1}{2}$ $\frac{1}{2}$ $\frac{1}{2}$ $\frac{1}{2}$ $\frac{1}{2}$ $\frac{1}{2}$	Targovishte	21	871	25738	3585	445	1926	195	147	29
		37	1246	37380	6878	1419	4225	887	249	56
	Shumen	33	1136		6187	905	4060	548	162	32
	Yambol					979				33

¹ In use.

² The data for the "Available Bed Capacity" item are obtained through accumulation of the number of bed-places for each of the days of the reference period when they are put into utilization, irrespective of whether they are occupied or not.

[&]quot;.." Confidential data.